# SONY















# Seeing is believing Experience the beauty of true 4K

### Bring incredible 4K detail to your favorite movies

Imagine bringing the truly cinematic quality of 4K into your own home. Now you can make this a reality with our VPL-VW675ES/VW385ES/VW285ES series of Home Theater projectors. They produce true 4K resolution images with our native 4K (4096 x 2160) SXRD panels – that's over four times the quality of Full HD. Designed for your home theater room and living room, the VPL-VW675ES/VW385ES/VW285ES deliver stunning, detail-packed images and incredibly lifelike color like never before. And with high brightness, you're guaranteed an exceptional picture even in well-lit rooms.



# Breathtaking Picture Quality

### Native 4K SXRD™ panel

The advanced SXRD (Silicon X-tal Reflective Display) panel technology featured in Sony's digital cinema projectors delivers native 4K (4096 x 2160) resolution images, with more than four times the detail of Full HD. Fine details are wonderfully clear and natural, without jagged edges or visible pixels.

### **Native 4K Panel**

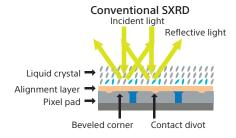
4096 x 2160 (8.8 million pixels)



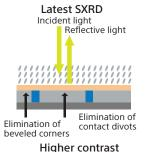


### See deeper blacks with 4K SXRD panels

Latest SXRD panels deliver even better contrast, as well as native 4K resolution. SXRD projection offers rich, inky blacks, as well as clear cinematic motion and image smoothness. Improvements to the silicon layer now mean even better light control, for precisely delivered shadows and blacks



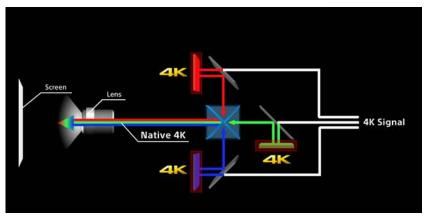




Simulated images

### Sony's 4K Projection

With more than four times the resolution of Full HD, native 4K offers 8.8 million pixels ( $4096 \times 2160$ ) for a picture that's incredibly lifelike, which is why it is the resolution defined by the DCI (Digital Cinema Initiatives) for cinema distribution. See corner-to-corner clarity and watch movies from much closer than you would in Full HD.



### **Bright Feel**

Sony's SXRD panels can achieve the highest contrast ratio compared to other devices. As a result of the high contrast, it gives you the feel of high brightness, and thus more immersiveness.



Standard Home Theater Projector



Sony Home Theater Projector

Simulated images

### Remarkable Dynamic Contrast for Highest Picture Quality

With Sony's Advanced Iris3 technology, these projectors can achieve an incredible dynamic contrast for the best ever images.

\* The VPL-VW675ES/VW385ES.

### **HDR Compatible**

Get the most from your projector when viewing new UHD Blu-ray and streaming services with High Dynamic Range (HDR).

HDR video offers a vastly expanded brightness range to deliver far more realistic, high-contrast images and brilliant colors.

Compatible with both HDR10 and HLG (Hybrid Log-Gamma) formats, Sony's home projectors reproduce color and contrast faithfully to creators' intentions.



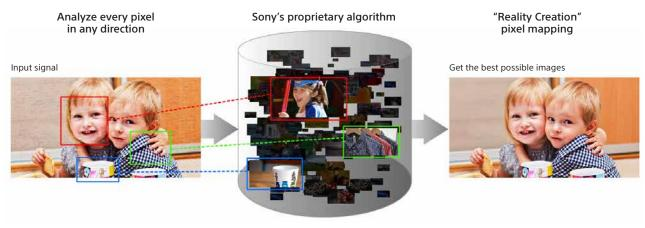
\* Standard Dynamic Range



Simulated images

### The super-resolution Reality Creation

Sony's exclusive Reality Creation technology analyzes images right down to the pixel level. It then employs pattern-matching algorithms developed over years of movie production to enhance crispness even without increasing digital picture noise. It also upscales existing full HD Blu-ray Disc™ and DVD movies to near 4K quality.



Picture patterning based on 10 years of accumulated expertise

### TRILUMINOS™ Display

Discover true-to-life colors and tones. The projector incorporates TRILUMINOS color, reproducing more tones and textures than a standard projector system. Hard-to-reproduce crimson reds, aqua blues, and emerald greens are displayed beautifully, so landscapes and seascapes look more vivid. Faces look better, too, with skin tones more faithfully reproduced.





Simulated images

### Advanced Motionflow™

Whatever you're watching, you'll enjoy a silk-smooth on-screen look in fast-moving action sequences with Motionflow. This innovative technology creates and inserts extra frames between the original frames, first comparing key visual factors on successive frames, then calculating the split second of missing action in the sequences. True Cinema 24p mode mimics true movie projection for cinema purists.



Without Motionflow



With Motionflow

Simulated images

# Installation Advantages

### **Compact and Functional Design**

Achieving such compact size, provides great flexibility for a variety of installation situations.

### Wider Zoom and Shift Lens

The projectors offer a powered lens for zoom, shift and focus operations to provide maximum flexibility for home installations, including high ceiling mounting.

### Front-facing Fan

Because the fan is positioned at the front, you don't need to leave a large gap between the back of the projector and the wall for air intake/exhaust when you install. This helps maximize the throw distance for bigger projected images.

# Picture Position Memory Matches Movie Aspect Ratio

The projector has a set of memory registers to store the position of the lens (focus, zoom, shift). Users can match a movie's aspect ratio, including 1.78:1 and 2.35:1, and store these settings in the projector for easy recall. \* The VPL-VW675ES/VW385ES.

#### Screen 2.35:1



Position 1.78:1

Image 1.78:1



2.35:1 without picture position memory

2.35:1 with picture position memory

Simulated images

### **Electronic Panel Alignment**

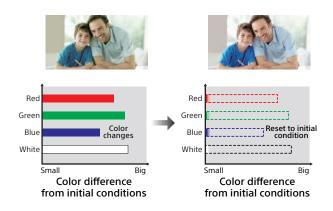
Ensures the red and blue elements in each pixel are precisely positioned against green. Adjustments can be made by as little as 0.1 pixels for optimum clarity.

# **User-friendly Functions**

### **Built-in Auto Calibration**

After extended periods, color can be automatically calibrated to the original factory condition. There's no need for extra calibration equipment or cameras; a built-in color sensor stores all the necessary information.

\* The VPL-VW675ES/385ES.



### **HDCP 2.2 Compatibility**

Both HDMI inputs are compatible with HDCP 2.2 - the latest content protection standard.

### Industry-standard RF 3D Compatible

A built-in RF transmitter synchronizes with most RF 3D glasses for wider coverage and greater stability, and there's no need for an external transmitter.

### **Long-lasting Lamp**

By incorporating a high-performance lamp and advanced lamp-control technology, the projectors deliver an extremely long lamp replacement time of 6,000 hours\*.

\* Approximate recommended period, in low mode.

### **Low Latency Mode**

A new feature for gamers. Experience our fastest ever response time between your controller and the screen for ultimate gaming action.

### **Easy Connectivity for Home Automation**

Compatible with many home automation systems via an RJ45(IP), RS-232C, TRIGGER and IR IN interfaces.

### Low fan noise at 26dB\*

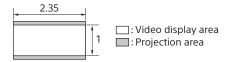
Whisper-quiet fan noise minimizes disturbance for your audience.

\* Depends on the viewing environment or how the projector is used. 26dB is based on the typical environment.

## **Projection distance**



1.78:1 (16:9)						
Projection	Projection					
Diagonal	Width × Height	distance L				
80" (2.03 m)	1.77 × 1.00 (70 × 39)	2.44 - 5.01 (96 - 197)				
100" (2.54 m)	2.21 × 1.25 (87 × 49)	3.05 - 6.28 (121 - 247)				
120" (3.05 m)	2.66 × 1.49 (105 × 59)	3.67 - 7.55 (145 - 297)				
150" (3.81 m)	3.32 × 1.87 (131 × 74)	4.60 - 9.44 (181 - 371)				
200" (5.08 m)	4.43 ×2.49 (174 × 98)	6.15 - 12.61 (242 - 496)				



2.35:1						
Projectio	Projection					
Diagonal	Width × Height	distance L				
80" (2.03 m)	1.87 × 0.80 (74 × 31)	2.41 - 4.96 (95 - 195)				
100" (2.54 m)	2.34 × 0.99 (92 × 39)	3.02 - 6.22 (119 - 244)				
120" (3.05 m)	2.80 × 1.19 (110 × 47)	3.64 - 7.47 (143 - 294)				
150" (3.81 m)	3.51 × 1.49 (138 × 59)	4.55 - 9.35 (180 - 368)				
200" (5.08 m)	4.67 × 1.99 (184 × 78)	6.08 - 12.48 (240 - 491)				

## **Optional Accessories**



LMP-H280 for VPL-VW675ES Projector Lamp (for replacement)



TDG-BT500A 3D Glasses



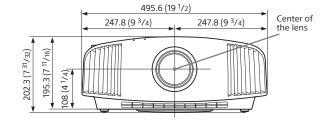
LMP-H220 for VPL-VW385ES/VW285ES Projector Lamp (for replacement)

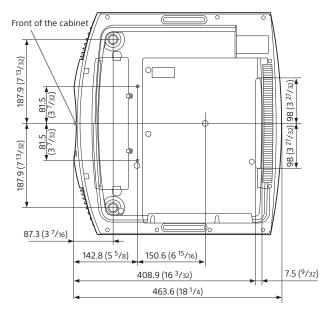
### **Connector Panel**



### **Dimensions**

Units: inches (mm)





# Specifications

		VPL-VW675ES	VPL-VW385ES	VPL-VW285ES		
Display System		4K SXRD panel, projection system				
Display device	Size of effective display area	0.74" x 3				
. ,	Number of pixels	26,542,080 (4096 x 2160 x 3) pixels				
Projection lens	Focus	Powered				
,	Zoom	Powered (Approx. x 2.06)				
	Lens shift	Powered				
		Vertical: +85% -80% Horizontal: +/-31%				
Light source		High-pressure mercury lamp, 280 W type	High-pressure mercury lamp, 225 W type			
Recommended lam	p replacement time*1	6000 H (Lamp mode:Low)				
		60" to 300" (1,524 mm to 7,620 mm)				
Light output		1800 lm (Lamp mode: High)*2	1500 lm (Lamp mode: High) <sup>12</sup>			
Color light output		1800 lm (Lamp mode: High)*2	1500 lm (Lamp mode: High)*2			
Dynamic contrast		350,000:1	200,000:1	_		
Displayable	Horizontal	19 kHz to 72 kHz				
scanning frequency	Vertical	48 Hz to 92 Hz				
	Computer signal input	Maximum display resolution:				
., .,		1920 x 1080 dots (HDMI Input only)				
	Video signal input	480/60p, 576/50p, 720/60p, 720/50p, 1080/60i, 1080/50i, 1080/60p, 1080/50p, 1080/24p, 3840 x 2160/24p, 3840 x 2160/25p,				
		3840 x 2160/30p, 3840 x 2160/50p*4, 3840 x 2160/60p*4, 4096 x 2160/24p, 4096 x 2160/25p, 4096 x 2160/30p, 4096 x 2160/50p*4,				
		4096 x 2160/60p*4				
OSD language		18-languages (English, Dutch, French, Italian, German, Spanish, Portuguese, Turkish, Polish, Russian, Swedish, Norwegian, Japanese, Simplified				
		Chinese, Traditional Chinese, Korean, Thai, Arabic)				
INPUT OUTPUT	HDMI1 / HDMI2*5	Digital (RGB/Y Pb/Cb Pr/Cr)				
(Computer / Video	ter / Video Trigger1 / Trigger2 Minijack, DC 12 V Max. 100 mA					
/ Control)	Remote	RS-232C, D-sub 9-pin (female)				
	LAN	RJ45, 10Base-T/100BASE-TX				
	IR IN	Mini Jack				
	USB	DC 5V, Max. 500 mA				
Acoustic noise						
Operating temperature / Operating humidity		41°F to 95°F (5°C to 35°C) / 35% to 85% (no				
		condensation)				
Storage temperature / Storage humidity		-4°F to +140°F (-20°AC to +60°C) / 10% to 90%				
		(no condensation)				
Power requirements	s	AC 100 V to 240 V, 4.1 A to 1.7 A, 50/60Hz	AC 100 V to 240 V, 3.5A to 1.5A, 50/60Hz			
Power		410 W	350 W			
Consumption Standby  Networked Standby		0.3 W (when "Remote Start" is set to "Off")				
		1.0 W (LAN) (when "Remote Start" is set to "On")				
		When a LAN terminal is not connected, it becomes a low power consumption mode (0.5 W).				
,( ,		19 1/2 x 7 11/16 x 18 1/4 inches				
		495.6 x 195.3 x 463.6 mm				
Weight		Approx. 31 lb / 14 kg				
Supplied accessories		RM-PJ24 Remote Commander (1): VPL-VW550ES/VW360ES, RM-PJ28 Remote Commander (1): VPL-VW260ES, Size AA (R6) Manganese				
		Batteries (2), Lens Cap (1), AC Power Cord (1), O	Batteries (2), Lens Cap (1), AC Power Cord (1), Operating Instructions (CD-ROM) (1), Quick Reference Manual (1)			
Replacement lamp		LMP-H280	LMP-H220			

<sup>\*1</sup> The figures are expected maintenance time and not guaranteed. They will depend on the environment or how the projector is used.
\*2 The values are estimate.
\*3 Displayed image may be converted for some input signals.
\*4 YCbCr 4:2:0. And the displayed format is in 8bit
\*5 Both HDMI inputs are compatible with HDCP2.2