Panasonic

SPEC FILE

Product Number: PT-TX320

Product Name: LCD Projectors



PT-TX3 LCD Projectors

Specifications

Main unit

Power supply AC100-240V 3.5A 50/60 Hz

Power consumption 300W

> 6W when Standby mode set to Normal, 0.5W when Standby mode set to Eco*1

LCD panel Panel size 16.0 mm (0.63 inches) diagonal (4:3 aspect ratio)

Display method Transparent LCD panel (x 3, R/G/B)

Drive method Active matrix method

Pixels $786,432 (1,024 \times 768) \times 3$, total of 2,359,296 pixels

Pixel configuration Stripe

Lens Fixed zoom, manual focus F1.8 f 6.08mm

0.46:1 Throw ratio

230 W UHM lamp Lamp

Lamp/Filter*2 Replacement Cycle Normal: 5,000hrs / Eco1: 6,000hrs / Eco2: 10,000hrs 50-100 inches (1.27-2.54 m) diagonally, 4:3 aspect ratio Screen size

Colors Full color (16,777,216 colors) Brightness*3 3,200 lumens (lamp power: normal)

Center-to-corner uniformity*3 80%

Contrast*3 16,000:1 (all white/all black, Image mode:Dynamic,

Lamp control: Normal, Iris: On)

Resolution 1,024 × 768 pixels (Input signals that exceed this resolution will be

converted to 1,024 × 768 pixels.)

Optical axis shift 21:1 (fixed)

Vertical: ±15°, horizontal: ±15° Keystone correction range

Installation Built-in speaker

Ceiling/floor, front/rear (menu selection) Output power 10 W (monaural) × 1

Terminals HDMI IN HDMI 19-pin × 1, HDCP and Deep Color compatible

Audio signal: linear PCM

(sampling frequencies: 48 kHz, 44.1 kHz, 32 kHz)

COMPUTER (RGB) 1 IN

D-sub HD 15-pin (female) × 1 R, G, B R, G, B: 0.7 Vp-p, 75 ohms;

HD/VD, SYNC: high impedance, TTL (positive/negative automatic)

Y, PB (CB), PR (CR) Y: 1.0 Vp-p (including sync signal), 75 ohms

PB (CB), PR (CR): 0.7 Vp-p, 75 ohms

S-VIDEO Y: 1.0 Vp-p; C: 0.286 Vp-p, 75 ohms

NOTE: D-Sub -S video conversion cable (ET-ADSV) is required.

COMPUTER (RGB) 2 IN D-sub HD 15-pin (female) x 1

R, G, B: 0.7 Vp-p, 75 ohms; R, G, B

HD/VD, SYNC: TTL (positive/negative automatic)

MONITOR OUT D-sub HD 15-pin (female) x 1 R, G, B R, G, B: 0.7 Vp-p, 75 ohms;

HD/VD, SYNC: TTL (positive/negative polarity compatible)

VIDEO IN Pin jack \times 1, 1.0 Vp-p, 75 ohms

AUDIO IN 1 M3 (L, R) \times 1, 0.5 Vrms Pin jack \times 2 (L, R x 1), 0.5 Vrms AUDIO IN 2

AUDIO OUT M3 (L, R) \times 1 (monitor out: 0-2.0 Vrms, variable)

SERIAL IN D-sub 9-pin (female) × 1, for external control (RS-232C compliant) RJ-45 × 1, for network connection, compliant with PJLink™, LAN

100Base-TX/10Base-T

USB USB A (type A) connector \times 1,

for Memory Viewer/Wireless Module (Out put 5V MAX 500mA)

USB B (type B) connector × 1, for USB Display

PT-TX3 LCD Projectors

Power cord length 3 m (9 ft 10 in) Cabinet materials Molded plastic

335 × 134.1*4 × 329 mm Dimensions (W \times H \times D)

 $(13-3/16 \times 5-1/4^{*4} \times 12-15/16 \text{ inches})$

Weight*5 Approx. 3.9 kg (8.6 lbs)

Operation noise*3 37 dB (Lamp power: Normal), 33 dB (Lamp power: Eco1)

> 28 dB (Lamp power: Eco2) 5°C-40°C (41°F-104°F)

[at less than 1,400 m (4,593 ft.); [High land]: [off]

5°C-35°C (41°F-95°F)

[at 1,400 m to 2,700 m (4,593 ft. to 8,858 ft.);[High land]:[on 1]

5°C-30°C (41°F-86°F)

[at 2,700 m to 3,000 m (8,858 ft. to 9,843 ft.);[High land]:[on 2]

Operating humidity 20%-80% (no condensation)

Remote control unit

Operating temperature

3 V DC (R03/LR03/AAA type battery \times 2) Power supply

Operation range*6 Approx. 5 m (16 ft 5 in) when operated from directly in front of the

signal receptor

 $44 \times 105 \times 20.5$ mm $(1-23/32 \times 4-1/8 \times 13/16$ inches)

Weight Approx. 63 g (2.22 oz) (including batteries)

Supplied accessories

Dimensions (W \times H \times D)

Power cord (Number and size of cords depends on region)

Wireless remote control unit (x 1)

Batteries for remote control (R03/LR03/AAA type × 2) Computer signal cable[VGA cable] 1.5 m [4 ft 11 in] (x 1) Software CD-ROM (Instruction Manual, Multi Monitoring and

Control Software) (x 1)

Optional accessories

Ceiling Mount Bracket ET-PKL100H (for high ceilings) Ceiling Mount Bracket ET-PKL100S (for low ceilings)

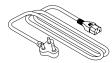
Projector Mount Bracket ET-PKL430B D-SUB - S-Video conversion cable **ET-ADSV** Replacement Lamp Unit ET-LAL500 Replacement Filter Unit FT-RFI 300 Wireless Module ET-WML100

Power cord

(One set is two cords) (K2CT3YY00080 x 1) (K2CM3YY00040 x 1)



(D Model only x 1) (K2CZ3YY00062)

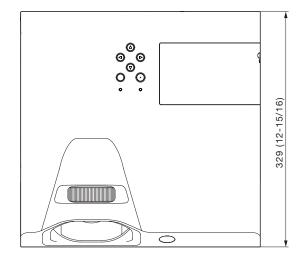


Weights and dimensions shown are approximate. Specifications subject to change without notice.

- When the Standby mode is set to Eco, network functions such as power on over the LAN network will not operate. Also, only certain commands can be received for external control using the serial terminal.
- Usage environment affects the duration of filter.
- Measurement, measuring conditions, and method of notation all comply with ISO 21118 international standards. *3
- With legs at shortest position.
- Average value. May differ depending on models.
- Operation range differs depending on environments.

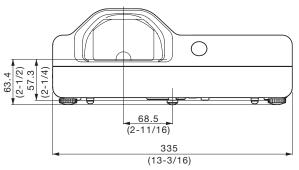
LCD Projectors PT-TX320

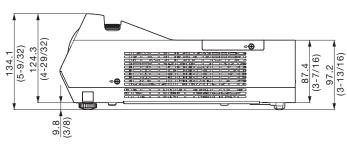
Dimensions



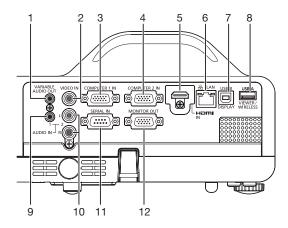
unit : mm (inch)

NOTE: This illustration is not drawn to scale.





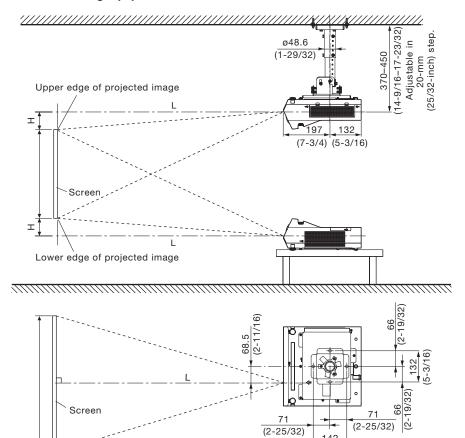
Terminals



- 1 Audio output
- 2 Video input
- 3 Computer 1 input
- 4 Computer 2 input
- 5 HDMI input
- 6 LAN connector
- 7 USB B connector
- 8 USB A connector
- 9 Audio input 1
- 10 Audio input 2
- 11 Serial input
- 12 Monitor output

LCD Projectors

Standard setting-up position



NOTE:

Illustrations show the projector installed using optional Ceiling Mount Bracket ET-PKL100H and Projector Mount Bracket ET-PKL430B.

This illustration is not drawn to scale.

unit : mm (inch)

Caution:

Screen

- All construction work should be done by a qualified technician.
- When mounting to the ceiling, use the special mounting bracket. Furthermore, in order to prevent it from falling down from the ceiling, use the supplied wire on the Projector Mount Bracket.

142 (5-19/32)

(2-25/32)

Projection distance for 4:3 aspect ratio screen

unit: meters (feet)

Projection size [diagonal]	Projection distance [L]	Height from the edge of screen to center of lens [H]		
1.27 m / 50″	0.46 (1.49)	0.04 (0.13)		
1.52 m / 60"	0.55 (1.81)	0.05 (0.15)		
1.78 m / 70"	0.65 (2.13)	0.05 (0.17)		
2.03 m / 80"	0.75 (2.45)	0.06 (0.20)		
2.29 m / 90"	0.85 (2.77)	0.07 (0.23)		
2.54 m / 100"	0.94 (3.09)	0.08 (0.25)		

LCD Projectors

Projection distance for 16:9 aspect ratio screen

unit: meters (feet)

Projection size [diagonal]	Projection distance [L]	Height from the edge of screen to center of lens [H]
1.27 m / 50"	0.50 (1.63)	0.15 (0.48)
1.52 m / 60"	0.60 (1.98)	0.17 (0.57)
1.78 m / 70"	0.71 (2.33)	0.20 (0.67)
2.03 m / 80"	0.82 (2.69)	0.23 (0.76)
2.29 m / 90"	0.92 (3.03)	0.26 (0.86)
2.54 m / 100"	1.03 (3.38)	0.29 (0.95)

Projection distance for 16:10 aspect ratio screen

unit: meters (feet)

Projection size [diagonal]	Projection distance [L]	Height from the edge of screen to center of lens [H]		
1.27 m / 50″	0.48 (1.59)	0.11 (0.35)		
1.52 m / 60"	0.59 (1.93)	0.13 (0.42)		
1.78 m / 70″	0.69 (2.27)	0.15 (0.49)		
2.03 m / 80"	0.80 (2.61)	0.17 (0.57)		
2.29 m / 90"	0.90 (2.95)	0.19 (0.64)		
2.54 m / 100"	1.00 (3.29)	0.22 (0.71)		

Calculation of the projection distance

For a screen size different from the above, use the equation below to calculate the projection distance.

Aspect ratio 4:3

L (m) = (diagonal screen size in inches) \times 0.0098 - 0.0339

Aspect ratio 16:9

L (m) = (diagonal screen size in inches) \times 0.0106 - 0.0339

Aspect ratio 16:10

L (m) = (diagonal screen size in inches) \times 0.0104 - 0.0339

NOTE:

Distances calculated with the above equations will include a slight error.

LCD Projectors PT-TX320

List of compatible signals

The signals that can be input to this projector are shown in the table below. Horizontal scanning frequencies of 15 kHz to 91 kHz, vertical scanning frequencies of 24 Hz to 85 Hz, and a dot clock of 162 MHz maximum can be input.

NOTE: The native resolution of this projector is 1,024 × 768 pixels. If the display resolution of the input signal is different from the native resolution, image compression or expansion will be used to convert the input signal to a level within the native resolution.

Display mode	Display	Scanning fre	quency	Dot clock	Format
	resolution (dots)* ¹	H (kHz)	V (Hz)	frequency (MHz)	
NTSC/NTSC4.43/PAL60/PAL-I	M 720 × 480i	15.7	59.9	_	S-VIDEO/VIDEO
PAL/PAL-N/SECAM	720 × 576i	15.6	50.0	-	-
480i(525i)	720 × 480i	15.7	59.9	13.5	YCBCR/RGB
576i(625i)	720 × 576i	15.6	50.0	13.5	-
480i(525i)	720(1440) × 480i*2	15.7	59.9	27.0	HDMI
576i(625i)	720(1440) × 576i*2	15.6	50.0	27.0	-
480p(525p)	720 × 483	31.5	59.9	27.0	HDMI/
576p(625p)	720 × 576	31.3	50.0	27.0	YPBPR(YCBCR)/RG
720(750)/60p	1280 × 720	45.0	60.0	74.3	
720(750)/50p		37.5	50.0	74.3	-
1080(1125)/60i* ³	1920 × 1080i	33.8	60.0	74.3	-
1080(1125)/50i		28.1	50.0	74.3	-
1080(1125)/24p	1920 × 1080	27.0	24.0	74.3	-
1080(1125)/24sF	1920 × 1080i	27.0	48.0	74.3	-
1080(1125)/25p	1920 × 1080	28.1	25.0	74.3	=
1080(1125)/30p		33.8	30.0	74.3	-
1080(1125)/60p		67.5	60.0	148.5	-
1080(1125)/50p		56.3	50.0	148.5	-
VGA	640 × 480	31.5	59.9	25.2	HDMI/RGB
		35.0	66.7	30.2	-
		37.9	72.8	31.5	=
		37.5	75.0	31.5	
		43.3	85.0	36.0	•
SVGA	800 × 600	35.2	56.3	36.0	=
		37.9	60.3	40.0	=
		48.1	72.2	50.0	-
		46.9	75.0	49.5	-
		53.7	85.1	56.3	-
MAC16	832 × 624	49.7	74.6	57.3	-
XGA	1024 × 768	48.4	60.0	65.0	-
	.521 ~ 755	56.5	70.1	75.0	-
		60.0	75.0	78.8	-
		68.7	85.0	94.5	-
1152 x 864	1152 × 864	67.5	75.0	108.0	-
MAC21	1152 × 870	68.7	75.1	100.0	-
1280 × 720	1280 × 720	37.1	49.8	60.5	-
1200 ^ 120	1200 × 120	44.8	59.9	74.5	-

 $[\]star 1\,$ The "i" appearing after the resolution indicates an interlaced signal.

^{*2} Only compatible with dot clock frequency of 27 MHz (pixel repetition signal)

LCD Projectors

Display mode	Display	Scanning fre		Dot clock	Format
	resolution (dots)* ¹	H (kHz)	V (Hz)	frequency (MHz)	
1280 × 768	1280 × 768	47.8	59.9	79.5	HDMI/RGB
	_	60.3	74.9	102.3	
		68.6	84.8	117.5	
1280 × 800	1280 × 800	41.3	50.0	68.0	•
		49.7	59.8	83.5	
	_	62.8	74.9	106.5	-
		71.6	84.9	122.5	-
1280 × 960	1280 × 960	60.0	60.0	108.0	-
SXGA	1280 × 1024	64.0	60.0	108.0	-
		80.0	75.0	135.0	
		91.1	85.0	157.5	
1366 × 768	1366 × 768	39.6	49.9	69.0	
		47.7	59.8	85.5	
1400 × 1050	1400 × 1050	65.3	60.0	121.8	
	_	82.3	74.9	156.0	-
1440 × 900	1440 × 900	55.9	59.9	106.5	
1600 × 900	1600 × 900	55.9	60.0	119.0	-
	1600 × 900*2	60.0	60.0	108.0	-
UXGA	1600 × 1200	75.0	60.0	162.0	_
1680 × 1050	1680 × 1050	65.3	60.0	146.3	_
1920 × 1080	1920 × 1080* ²	66.6	59.9	138.5	_
WUXGA	1920 × 1200*2	74.0	60.0	154.0	

^{*1} The "i" appearing after the resolution indicates an interlaced signal.

Weights and dimensions shown are approximate. Specifications and appearance are subject to change without notice. Product availability differs depending on region and country. This product may be subject to export control regulations.

HDMI, the HDMI logo and High-Definition Multimedia Interface are trademarks or registered trademarks of HDMI Licensing LLC in the United States and other countries.

PJLink is a registered trademark, or a trademark application has been filed, in Japan, the United States, and other countries and regions. All other trademarks are the property of their respective trademark owners.

^{*2} VESA CVT-RB (Reduced Blanking)-compliant.