# **Panasonic** ideas for life



Micro Portable XGA/SVGA LCD Projectors

PT-LB51NTU 2000 Im XGA PT-LB51U 2000 Im XGA PT-LB51SU 2000 Im SVGA

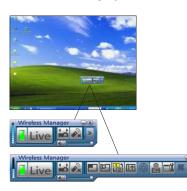
# Practical and Easy. A New Level of **Wireless** Convenience.



# Wireless Projection the Easy Way



The PT-LB51NTU's wireless ability completely eliminates the need for PC cable connection. You simply bring in your laptop (with a wireless LAN function) for smooth, hassle-free presentations and flexible room layouts. The supplied Wireless Manager ME 4.5 software makes setup quick and easy, and a host of wireless functions complement projector applications. On top of all this, the PT-LB51NTU, PT-LB51U and PT-LB51SU incorporate Panasonic's original Daylight View 2 technology, which makes images easy to see even in brightly lit rooms.



Wireless Manager Control Panel (Launcher) To begin wireless projection, simply use the control panel (launcher) displayed in the PC window.

# Easy Wireless Projection (PT-LB51NTU)

#### **Easy Wireless Projection from Multiple PCs**

You can make the settings for wireless connection quickly and easily using Wireless Manager ME 4.5 software. When the presentation is finished, Wireless Manager restores the PC to its previous LAN settings, so the PC is ready to reconnect to your LAN. Wireless Manager functions include Live mode and Multi-Live mode. In Live mode, the image projected is identical to the image seen on the PC screen. In Multi-Live mode, you can wirelessly connect with multiple PCs.

#### Virtual Remote Control

The same graphics used on the projector's remote control can be displayed on the PC screen. This makes it easy to operate the projector right from the PC, without having to use the remote control.

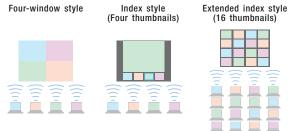
#### **Easy Connection**

Wireless Manager ME 4.5 greatly simplifies the PC-projector connection procedure. Simply press the "Computer Search" button on the supplied remote control and the projector locates all live-mode ready PCs in the area. All you do



#### ZE SH COMPUTER DI JLT SEARCH INDE LIVE

is select the desired PC-to-projector connection.



#### Multi Live Mode

The PT-LB51NTU provides a host of convenient wireless functions, including Wireless Prompter (Secondary Display Transmission), selective area transmission and a 16-window index style that lets you project images from up to 16 PCs at the same time. Wireless transmission is possible from one PC to a maximum of eight projectors at a time.



Windows Vista™/Macintosh Compatibility Wireless Manager ME 4.5 is Microsoft® Windows Vista™ compatible, and also allows wireless projection (in Live mode only) from a Macintosh computer running Mac OS X (v10.4 or later).

More convenient wireless functions (PT-LB51NTU)
Selective Area Transmission
Wireless



By using the area select window, you can specify the necessary information alone from the computer screen, and display it on the projection screen.

#### Wireless Prompter Function (Secondary Display Transmission)



This allows transmission of content other than what's displayed on your PC. For example, you can display text documents on your PC screen while projecting slide from your Microsoft<sup>®</sup> PowerPoint<sup>®</sup> presentation<sup>\*1</sup>.

#### **Multiple Source Live Mode**

You can simultaneously project a single computer's screen on up to eight projectors. This mode is useful when a number of projectors are installed, for example, in a large conference room, or when holding simultaneous presentations in several conference rooms.



- No need for PC cable connection
- Multiple PC connection capability
- A wide variety of wireless functions



#### Set yourself free.

### **Daylight View 2**



#### Crisp, Clear Images in a Well-Lit Room

Panasonic's Daylight View 2 technology, which helps project sharp, crisp images that are easy to see even in brightly lit rooms. A built-in sensor measures the ambient light, and the halftone colour and brightness level are adjusted accordingly in real-time.



Simulated image when the Daylight View 2 is turned off.

Simulated image when the Davlight View 2 is turned on

# The Daylight View 2 Process



#### Easy-to-Use Remote Control

The control range and distance have been extended compared to previous models, and the buttons are now larger and easier to use.



Equipped with two transmitters for an extended remote control range.

The PT-LB51NTU's supplied remote control features Microsoft® PowerPoint® page up/down capability.

PT-LB51U PT-LB51SU

#### **Blackboard Mode**

57 mm

(2-1/4)

210 mm

(8-1/4)

PT-I B51NTU

This special picture mode allows the PT-LB51NTU to project images onto an ordinary classroom or conference room blackboard when a projection screen is not available.

#### **Ultra-Lightweight and Compact**

At only 1.8 kg/1.9 kg<sup>\*2</sup>, PT-LB51 models won't weigh you down—even when you're carry-297 mm (11-11/16")

ing with you a laptop. PT-LB51 projectors are 297 mm wide by 210 mm deep—about the size of an A4 sheet of paper—and only 57 mm high. Each slips easily into a bag or briefcase.





Equipped with two computer (RGB) inputs. The computer (RGB) 2 IN can be switched to computer (RGB) 1 OUT for loop-through monitoring.

## **Quick Operation**

#### **Customizable Function Button**

One frequently used function can be assigned to this button on the top panel of the projector for instant, pushbutton use. Select from shutter, auto setup, picture mode, freeze, and index window functions.



#### **Two-Second Speed Start**

With Speed Start, the image appears in about two seconds after you press the power button.

#### Auto Search

When a source is connected and you switch the unit on, it automatically detects what kind of source is connected and begins projection.

#### **Real-Time Keystone Correction**

The projector automatically senses if you adjust its angle (vertical direction) during operation and instantly makes whatever keystone correction is necessary for optimum viewing.

#### **Direct Power Off**

You can disconnect the power cable and move the projector as soon as your presentation is finished, because the cooling fan keeps operating until the lamp is cooled.



#### **Other Features**

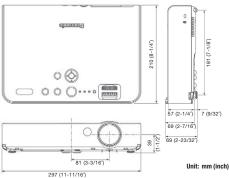
Operation assistance •Short-throw zoom lens
 Anti-theft features: User password, control panel lock and text superimposing • Projector AI
 Index Window • Auto power off • HDTV compatibility
 Full compatibility with sRGB colour space for accurate colour reproduction (in natural mode) • Picture mode selection (standard/dynamic/natural) • 3x digital zoom • Shutter function for image/sound muting • Selectable 17-language on-screen menu • Ceiling mountable (option)

- \*1 With Wireless Manager ME 4.5, you can use the projector screen as a secondary monitor for the PC. In this setup, Microsoft® PowerPoint® must be set to "Show Presenter View."
- \*2 1.8 kg for the PT-LB51U and PT-LB51SU; 1.9 kg for the PT-LB51NTU.

#### Specifications

Model number	PT-LB51NTU	PT-LB51U	PT-LB51SU		
Power supply		100-240 V AC, 50/60 Hz			
Power consumption	240 W (A	pprox. 4 W in standby mode with fan	stopped)		
LCD panel	4:3 aspect ratio				
Panel size	0.6" (15.24 mm) diagonal				
Display method	Transparent LCD panel (x 3, R/G/B)				
Drive method	Active matrix				
Pixels	786,432 (1,024 x 768) x 3, total of 2,359,296 pixels 480,000 (800 x 600) x 3				
		, ,,	total of 1,440,000 pixels		
Pixel configuration		Stripe	, , ,		
Lens	Manual zoom (1:	:1-1:1.2), manual focus, F 1.6 -1.9,	f 18.8– 22.6 mm		
Lamp		165 W UHM™ lamp			
Colors		Full color (16,777,216 colors)			
Brightness		2,000 lumens			
Contrast		400:1*1 (full on/full off)			
Scanning frequency					
RGB	Horizontal: 15–91 kHz, Vertical: 50–85 Hz				
YPBPR	480i (525i): fH 15.75 kHz; fv 60 Hz, 480p (525p): fH 31.5 kHz; fv 60 Hz				
	4601 (5251): 14 15.75 KH2; 17 60 H2; 4600 (5250): 14 31.5 KH2; 17 60 H2 576i (625i): ft 15.63 KH2; fr 50 Hz, 576p (625p): ft 31.25 KH2; fr 50 Hz				
	5761 (6251): 1# 15.63 KHZ; 1V 50 HZ, 5760 (6250): 1# 31.25 KHZ; 1V 50 HZ 720p (750p): 1# 45 KHZ; 1V 60 HZ,				
	720p (750p): 1H 45 KHz; tv 60 Hz, 1080i (1125i): f⊬ 33.75 kHz; fv 60 Hz, 1080i (1125i): f⊬ 28.125 kHz; fv 50Hz				
S-Video/Video					
Projection size	NTSC, NTSC4.43, PAL-M, PAL60: fH 15.75 kHz; fv 60 Hz, PAL, SECAM, PAL-N: fH 15.63 kHz; fv 50 Hz 33–300 inches/838–7,620 mm diagonally				
Throw distance	1.1 m-11.1 m (3'7"-36'5") 1.1 m-10.9 m (3'7"-35'9")				
Optical axis shift					
Keystone correction range	6:1 (fixed) Vertical: ±30°				
On-screen menu	17 Janguagao, English Exanab C		ion Chinese Jonanasa Swadish		
UII-Screen menu	17 languages: English, French, German, Spanish, Italian, Korean, Russian, Chinese, Japanese, Swedish, Norwegian, Danish, Portuguese, Polish, Hungarian, Czech, and Thai				
Installation		ront/rear ceiling/desk (menu selectio			
Built-in speakers	4 x 2 cm x 1 (oval), 1.0 W (monaural) output power				
Terminals					
COMPUTER 1 IN		D-sub HD 15-pin x 1			
COMPUTER 2 IN/1 OUT	D-sub HD 15-pin x 1 (input/output selectable using on-screen menu)				
VIDEO IN	RCA pin x 1				
S-VIDEO IN	Mini DIN 4-pin x 1				
AUDIO IN	RCA (L-R) x 1 (for VIDEO/S-VIDEO)				
COMPUTER AUDIO IN	M3 (stereo) x 1 (for COMPUTER 1 and COMPUTER 2)				
VARIABLE AUDIO OUT	M3 (stereo) x 1				
SERIAL	Mini DIN 8-pin x 1 (RS-232C)				
Power cord length	2 m (6'7')				
Cabinet material	Moulded material (PC + ABS)				
Dimensions*2 (W x H x D)	297 x 57 x 210 mm (11-11/16" x 2-7/32" x 8-1/4")				
Weight	1.9 kg (4.2 lbs.) 1.8 kg (4.0 lbs.)				
Operating environment	Temperature: 0°-40°C (32°-104°F), Humidity: 20%-80% (no condensation)				
Remote Control Unit	· · · · · · · · · · · · · · · · · · ·				
Power supply	3 V DC (AA battery x 2)				
Operation range*3	Approx. 15 m (19.2 feet) when operated from directly in front of the signal receptor				
Dimensions (W x H x D)	48 x 163 x 24.5 mm (1-7/8" x 6-13/32" x 31/32")				
Weight	117 g (4.1 oz) (including batteries)				
Wireless LAN	IEEE802.11b/g		_		
Supplied accessories	Power cord, Wireless remote	Power cord, Wireless remote control	ol. Batteries for remote control. VG		
	control, Batteries for remote		rrying bag		
	control, VGA cable, Carrying bag,				
Optional accessories	Wireless Manager ME 4.5 (CD-ROM)	acement lamp unit, ET-PKB50 Ceiling	n mount bracket		

Dimensions



#### **Projection Distance**

Projection size	Projection distance (L)		Height from the
(diagonal)	Min (wide)	Max (telephoto)	edge of screen to center of lens (H)
0.84 m / 33″	-/ -	1.1 m / 3.9′	0 - 0.07 m / 0 - 0.2
1.02 m / 40"	1.2 m / 4.0'	1.4 m / 4.7′	0 - 0.09 m / 0 - 0.3
1.27 m / 50"	1.6 m / 5.0′	1.8 m / 5.9′	0 - 0.11 m / 0 - 0.4
1.52 m / 60"	1.9 m / 6.0′	2.1 m / 7.2′	0 - 0.13 m / 0 - 0.4
1.78 m / 70″	2.2 m / 7.0′	2.5 m / 8.4′	0 - 0.15 m / 0 - 0.5
2.03 m / 80"	2.5 m / 8.0	2.9 m / 9.6′	0 - 0.17 m / 0 - 0.6
2.29 m / 90"	2.8 m / 9.0'	3.3 m / 10.8'	0 - 0.19 m / 0 - 0.6
2.54 m / 100"	3.1 m / 10.0'	3.6 m / 12.0'	0 - 0.21 m / 0 - 0.7
3.05 m / 120"	3.7 m / 12.0	4.4 m / 14.5′	0 - 0.25 m / 0 - 0.9'
3.81 m / 150"	4.6 m / 15.1'	5.5 m / 18.1′	0 - 0.32 m / 0 - 1.1
5.08 m / 200"	6.2 m / 20.1'	7.3 m / 24.2'	0 - 0.42 m / 0 - 1.4
6.35 m / 250"	7.7 m / 25.1	9.2 m / 30.3'	0 - 0.53 m / 0 - 1.8'
7.62 m / 300"	9.2 m / 30.2	11.1 m / 36.4'	0 - 0.64 m / 0 - 2.1'

#### PT-LB51SU

Descharable and the s	Destaution	d' . t	Hadada Araa ahaa
Projection size		distance (L)	Height from the
(diagonal)	Min (wide)	Max (telephoto)	edge of screen
			to center of lens (H)
0.84 m / 33~	-/ -	1.1 m / 3.8′	0 - 0.07 m / 0 - 0.2
1.02 m / 40"	1.2 m / 3.9'	1.4 m / 4.6′	0 - 0.09 m / 0 - 0.3'
1.27 m / 50"	1.5 m / 4.9′	1.8 m / 5.9′	0 - 0.11 m / 0 - 0.4'
1.52 m / 60"	1.8 m / 5.9′	2.1 m / 7.1′	0 - 0.13 m / 0 - 0.4'
1.78 m / 70″	2.1 m / 6.9	2.5 m / 8.3′	0 - 0.15 m / 0 - 0.5
2.03 m / 80"	2.5 m / 7.9′	2.9 m / 9.5′	0 - 0.17 m / 0 - 0.6
2.29 m / 90"	2.8 m / 8.9	3.2 m / 10.7'	0 - 0.20 m / 0 - 0.6'
2.54 m / 100"	3.1 m / 9.9′	3.6 m / 11.9'	0 - 0.22 m / 0 - 0.7
3.05 m / 120"	3.7 m / 11.9′	4.3 m / 14.3'	0 - 0.26 m / 0 - 0.9'
3.81 m / 150"	4.6 m / 14.9'	5.4 m / 17.9′	0 - 0.33 m / 0 - 1.1
5.08 m / 200"	6.1 m / 19.9'	7.3 m / 24.0'	0 - 0.44 m / 0 - 1.4
6.35 m / 250"	7.6 m / 24.9'	9.1 m / 30.0'	0 - 0.54 m / 0 - 1.8'
7.62 m / 300"	9.1 m / 29.9	10.9 m / 36.0'	0 - 0.65 m / 0 - 2.1
ptional Ac	cessories		





\*1: In Al mode. \*2: Legs and protruding parts not included. \*3: Operation range differs depending on the environment.

#### NOTES ON USE To use network functions, a PC is required that meets the conditions given below: Ecology-Conscious Design Microsoft<sup>®</sup> Windows<sup>®</sup> 2000 Professional, Windows<sup>®</sup> XP Professional, Windows<sup>®</sup> XP Home Edition, Windows Vista™ Ultimate 32-bit, Windows Vista™ Business 32-bit, 0S: · The projector uses a high-voltage mercury Panasonic works from every angle to minimise lamp that contains high internal pressure. This Windows Vista™ Home Premium 32-bit, Windows Vista™ Home Basic 32-bit, Apple Mac OS X 10.4 environmental impact in the product design, prolamp may break, emitting a large sound, or fail to illuminate, due to impact or extended use. duction and delivery processes, and in the perforfunctions are not available with Windows Vista™ and Mac OS X. Windows<sup>®</sup>: Internet Explorer 6.0 or later, or Netscape Communicator 7.0 or later. Macintosh: Safari 2.0 or later NOTE: Some The length of time that it takes for the lamp to break or fail to illuminate varies greatly mance of the product itself over its life cycle. The Web browser: PT-LB51 series projectors reflect the following depending on individual lamp characteristics Windows<sup>®</sup>: Intel<sup>®</sup> Pentium<sup>®</sup> III or higher, or other compatible processor (800 MHz or higher is recommended). Macintosh: PowerPC G4 with 800 MHz or more, or Intel<sup>®</sup> ecological considerations. CPU: and usage conditions. · No halogenated flame retardants are used in Core™ Duo with 1.8 GHz or more. 256 MB or more (Macintosh: 512 MB or more is recommended) The brightness of the lamp will gradually Memory: decrease with use. the cabinet Free hard disk space: 60 MB or more The projector includes consumable parts. The · No styrofoam is used in the packing materials. Ind disk space. Boy mid of nice or DVD drive V drive: CD-ROM drive or DVD drive s LAN: IEEE 802.11b/g compatible (built-in wireless LAN system or external IEEE 802.11b/g LAN card must be installed and running normally.) NOTE: Some IEEE 802.11g/b wireless LAN may not allow connection to the projector. CD-ROM drive frequency of replacement for the lamp and Wireless LAN: other consumable parts will increase if the · Lead-free glass is used for the lens. projector is subjected to extended, continuous • The packing case and operating manual are use. For details, please consult a service rep-Visit the Projectors Global Web Site shown below for the latest information. made from recycled paper. resentative.

## **Panasonic ideas for life**

Projectors Global Web Site: http://panasonic.co.jp/pavc/global/projector Please contact Panasonic or your dealer fo a demonstration.



Weights and dimensions shown are approximate. Specifications are subject to change without notice. Product availability differs depending on region and country. This product may be subject to export control regulations. UHM is a trademark of Matsushita Electric Industrial Co., Ltd. Intel and Pentium are registered trademarks of Intel Corporation. Microsott, Windows Vista and Windows are induced and their registered trademarks of Microsott. Windows Change and States and/or other countries. Apple, Mac. Mac. 05, Machinosh and Statar are trademarks of Apple Inc., registered in the U.S. and other countries. All other trademarks are the property of their respective trademark wereas: An other countries. All other trademarks of Apple Inc., registered in the U.S. and other countries. All other trademarks are the property of their respective trademark wereas: An other countries. All other trademarks of Apple Inc., registered in the U.S. and other countries. All other countries. All other some Company is a Unit Company of Panasonic Corporation of North America. All rights reserved.