

High performance LCD projector captures attention in classrooms or conference rooms with dynamic images and 2,700 ANSI lumens.



### **Key Features**

- XGA 1024 x 768 resolution
- 2,700 ANSI lumens white/color output
- 16 watt audio output
- 10000:1 contrast ratio
- HDMI 2 inputs
- 5,000 hours unwoven filter\*
- 10,000 hours lamp life (Eco-2 mode)\*\*
- HDCR/Accentualizer

From the classroom to the conference room, Hitachi's CP-X2541WN LCD projector combines superior image clarity, high quality value, and long-life reliability. Bright, vivid colors with razor-sharp text and bold graphics will truly enhance any lesson or meeting and make it more memorable. For greater installation convenience, the CP-X2541WN has a cloning function which enables you to copy configuration settings from one projector to others of the same model via USB memory. The CP-X2541WN also includes our iOS application Projector Quick Connection App which offers simple control options including sending photo and document files and web site contents to the projector. Plus, Hitachi's Intelligent Eco Mode with ImageCare combines optimal picture performance with maximum energy savings for a lower total cost of ownership. For added peace of mind, Hitachi's CP-X2541WN is also backed by a generous warranty and our world-class service and support programs.

CP-X2541WN

1.800.HITACHI dmd.info@hal.hitachi.com hitachi-america.us/projectors













#### **UNIQUE FEATURES**

#### Accentualizer

Hitachi original technology makes pictures look more real by enhancing sharpness, gloss and shade to make pictures as clear as pictures on a flat-panel device. You can also adjust the effects by three levels according to your surroundings so that the colors of projected images are the actual

colors of the objects they represent.







**HDCR (High Dynamic Contrast Range)** 

When average projectors are used in bright rooms, the darker colors of an image deteriorate and images become unclear. Using this function, blurred images caused by room lighting or outside light sources are corrected, and

an effect similar to increas ing contrast occurs. This results in clear images even in bright rooms.





#### **Cloning Function**



settings Copy configuration settings from one projector to others of the same model via USB memory. Cloning can save almost all PJ settings such as gamma and keystone via USB memory.

#### ImageCare Technology



ImageCare ImageCare is a lamp power control function that combines optimal picture performance with maximum energy savings by decreasing energy usage, improving contrast ratio and lengthening lamp life. The result is a lower total cost of ownership and decreased maintenance cost.

#### **Intelligent Eco and Saver Modes**



Automatically changes the brightness of the lamp according to the brightness level of the screen. Also, automatically changes the brightness of the lamp if there is no change in the screen image. Using ImageCare technology, these features give optimal picture performance with maximum energy savings.



Enables the user to adjust individual corners and sides independent of one another. Perfect Fit 2 provides vertical and horizontal digital correction of either barrel or pin cushion distortions. This feature helps correct geometric and complicated distortions. Perfect Fit 2 allows the projected image to fit correctly to the screen quickly and easily.

#### Projector Quick Connection App For Mobile Devices



Our iOS application offers full projector control and also provides the capability to display photos, document files and web site contents. Available for iPad®, iPhone® and Android devices. Works over your LAN via your RJ-45 port or via an optional USBWL11N wireless adapter.

#### Wired and Wireless Switcher Solutions



Multifunctional switcher operates in conjunction with the receiver to provide expanded source selection and switching options for connected devices. The switcher is sold as an optional accessory that can provide 1080p 30 fps wireless via WHDI for both video and audio.

All specifications subject to change without notice 3LCD and the 3LCD logo are registered trademar ©2015 Hitachi America, Ltd. All Rights Reserved. stered trademarks of the Seiko Epson Corporation.

#### STANDARD FEATURES

#### **Input Source Naming**



Users can rename input sources in more descriptive terms instead of the factory default names.

#### Microphone Input



A microphone can be used via the jack located on the input panel. Allows for more dynamic presentations even in standby mode.

#### **Network Control, Maintenance and Security**



Embedded networking gives you the ability to manage and control multiple projectors over your LAN. Features include scheduling of events, centralized reporting, image transfer and e-mail alerts for reactive and routine maintenance.

#### **PC-Less Presentation**



By using a USB memory stick or other storage device, you can use the projector without a computer. Menus are easy to see with a thumbnail display. There is also a slideshow function. This feature also supports the following file types: JPG, PNG, BMP, GIF, AVI, and MOV — frame rate is under 12fps 640  $\times$  480.

#### PIN Lock / MyScreen / MyText



PIN lock protection can limit projector users. MyScreen PIN lock keeps captured images on the startup screen. Users can set any name logo to MyScreen, clearly identifying ownership. MyText provides the ability to write text on the startup screen such as model name, serial number or location.

#### **PJMessenger**



PJMessenger function allows you to send and display text messages and audio alerts on your networked projectors. It is an easy and efficient way to send announcements out to multiple units.

#### **Present Content via LAN**



Hitachi's suite of networking software allows you to easily send content directly from your PC to the projector via your LAN connection.

#### **Serial Number and Media Access Control Label**



A label is affixed to side of projector to more easily access and read the model name, serial number and MAC address while mounted in ceiling use. This is a convenience for installers, end users and auditors for instant accessibility.

#### Wireless Presentation Compatible



Connect the projector to a computer or your network using the optional USB wireless adapter (part number USBWL11N). The adapter supports IEE802.11n.



Toll Free: 1.800.HITACHI • Email: dmd.info@hal.hitachi.com

Web: hitachi-america.us/projectors Blog: dmd.hitachi-america.us/blog









<sup>\*</sup> Actual filter life will vary by individual filter based on environmental conditions, selected operating mode, user settings and usage. Hours of average filter life specified are not guaranteed and do not constitute part of the product warranty.

<sup>\*\*</sup> Actual lamp life will vary by individual lamp based on environmental conditions, selected operating mode, user settings and usage. Hours of average lamp life specified are not guaranteed and do not constitute part of the product or lamp warrant). Lamp brightness decreases over time.



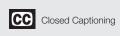
# Long-life reliability with a lower total cost of ownership.

From classrooms to conference rooms, Hitachi's CP-X2541WN can make a big impact on your audience. With 2,700 ANSI lumens brightness and XGA 1024 x 768 resolution, the CP-X2541WN is designed to make any message more memorable with colorful images, crisp text, and powerfully clear audio.



Incorporating Hitachi's leading-edge technology, the CP-X2541WN features high contrast ratio, long lamp life, cloning function enabling you to copy configuration settings from one projector to others of the same model, and is wireless presentation compatible. Plus, embedded networking gives you the ability to manage and control multiple projectors over your LAN (scheduling of events, centralized reporting, image transfer, and e-mail alerts). Even with the the array of advanced features, Hitachi's CP-X2541WN is designed for user-friendly operation and installation convenience.














HDMI HDMI



**Front View** 






Top View

**Right Profile** 

#### Input/Outputs



- 1. USB Type A x 2
- 2. USB Type B
- 3. HDMI1
- **4.** HDMI2
- 5. Computer in 1
- 6. Control (RS-232C)
- 7. Kensington Lock
- 8. Microphone Input
- 9. Audio Out
- 10. Video
- **11.** Audio in 3
- **12.** Audio in 2
- **13.** Audio in 1
- **14.** Computer in 2/ Monitor Out
- **15.** AC
- 16. Security Bar
- **17.** LAN

CP-X2541WN



Accessories and Lenses		
Supplied Accessories	Remote control, power cord, computer cable, 2 AA batteries, lens cover, adapter cover, security label, application CD, user's manual CD, user's manual	
Optional Accessories	USBWL11N USB wireless adapter, TB-1 wireless pen tablet	
Optional Lenses	NA	
Replacement Parts		
Lamp	DT01481 with filter	
Remote Control	HL03031	
Filter	UX38841	

#### **Projection Throw Chart**

Screen Size 4:3		Throw Distance	
Diagonal	Width	Min	Max
30	24	34	41
60	48	70	84
80	64	94	113
100	80	118	142
200	160	237	285
300	240	357	428

Throw Ratio: 1.5 - 1.8: 1 (distance: width) Screen size and throw distance are measured in inches.

Spe	cifications			
	Projection Technology 3LCD, 3 chip technology			
	Resolution	XGA - 1024 x 768		
Ŋ	White Light Output	2,700 ANSI lumens		
	• .	2,700 ANSI lumens		
	Color Light Output	1		
olaj	Colors	16.7 million colors		
Display	Aspect Ratio	Native 4:3 and 16:9 / 16:10 compatible		
_	Contrast Ratio	10,000 : 1 (using active IRIS)		
	Throw Ratio (distance : width)	1.5 - 1.8 : 1		
	Focus Distance	32" - 425"		
	Display Size	30" - 300"		
_	Lens	F = 1.9 - 2.3, f = 19 - 23 mm, x 1.2 manual zoom		
Ö	Lamp Wattage	225W		
<u>ra</u>	Expected Lamp Life*	Approximately 5,000 hours (standard mode)		
Lens & Operation		10,000 hours (Eco-2 mode)		
<u>«</u>	Expected Filter Life**	Approximately 5,000 hours		
Su	Speaker Output	16W		
ت	Keystone	H and V: +/- 30°		
	Computer	VGA, SVGA, XGA, WXGA/WXGA+/SXGA/SXGA+/UXGA		
>		(compressed), MAC 16"		
ij	H-Sync	15 kHz - 106 kHz		
aţik	V-Sync	50 Hz - 120 Hz		
π G	Composite Video	NTSC, NTSC4.43, PAL, PAL-M, -N, SECAM		
Compatibility	Component Video	480i, 480p, 576i, 720p, 1080i, 1080p		
	HDMI	480i, 480p, 576i, 720p, 1080i, 1080p,		
	Digital Input	Computer signal TMDS Clock 27 MHz - 150 MHz HDMI x 2 (HDCP compliant)		
		Computer signal TMDS Clock 27 MHz - 150 MHz		
	Digital Input	Computer signal TMDS Clock 27 MHz - 150 MHz HDMI x 2 (HDCP compliant)		
	Digital Input Computer Input 1	Computer signal TMDS Clock 27 MHz - 150 MHz  HDMI x 2 (HDCP compliant)  15-pin mini D-sub x 1		
	Digital Input Computer Input 1 Computer Input 2	Computer signal TMDS Clock 27 MHz - 150 MHz  HDMI x 2 (HDCP compliant)  15-pin mini D-sub x 1  15-pin mini D-sub x 1 (shared with Monitor out)		
	Digital Input Computer Input 1 Computer Input 2 Computer Monitor Output	Computer signal TMDS Clock 27 MHz - 150 MHz  HDMI x 2 (HDCP compliant)  15-pin mini D-sub x 1  15-pin mini D-sub x 1 (shared with Monitor out)		
ors	Digital Input Computer Input 1 Computer Input 2 Computer Monitor Output Video Input	Computer signal TMDS Clock 27 MHz - 150 MHz  HDMI x 2 (HDCP compliant)  15-pin mini D-sub x 1  15-pin mini D-sub x 1 (shared with Monitor out)  15-pin mini D-sub x 1 (shared with Computer in 2)		
ectors	Digital Input Computer Input 1 Computer Input 2 Computer Monitor Output Video Input S-Video	Computer signal TMDS Clock 27 MHz - 150 MHz  HDMI x 2 (HDCP compliant)  15-pin mini D-sub x 1  15-pin mini D-sub x 1 (shared with Monitor out)  15-pin mini D-sub x 1 (shared with Computer in 2)  N/A		
Connectors	Digital Input Computer Input 1 Computer Input 2 Computer Monitor Output Video Input S-Video Composite Video	Computer signal TMDS Clock 27 MHz - 150 MHz  HDMI x 2 (HDCP compliant)  15-pin mini D-sub x 1  15-pin mini D-sub x 1 (shared with Monitor out)  15-pin mini D-sub x 1 (shared with Computer in 2)  N/A  RCA jack x 1		
Connectors	Digital Input Computer Input 1 Computer Input 2 Computer Monitor Output Video Input S-Video Composite Video Component Video	Computer signal TMDS Clock 27 MHz - 150 MHz  HDMI x 2 (HDCP compliant)  15-pin mini D-sub x 1  15-pin mini D-sub x 1 (shared with Monitor out)  15-pin mini D-sub x 1 (shared with Computer in 2)  N/A  RCA jack x 1  15-pin mini D-sub x2 (shared with computer in 1, in 2/Monitor out)  3.5mm stereo mini jack x 2, RCA jack (L/R) x 1		
Connectors	Digital Input Computer Input 1 Computer Input 2 Computer Monitor Output Video Input S-Video Composite Video Component Video Audio Input	Computer signal TMDS Clock 27 MHz - 150 MHz  HDMI x 2 (HDCP compliant)  15-pin mini D-sub x 1  15-pin mini D-sub x 1 (shared with Monitor out)  15-pin mini D-sub x 1 (shared with Computer in 2)  N/A  RCA jack x 1  15-pin mini D-sub x2 (shared with computer in 1, in 2/Monitor out)  3.5mm stereo mini jack x 2, RCA jack (L/R) x 1  MIC-in 3.5mm mini jack x 1		
Connectors	Digital Input Computer Input 1 Computer Input 2 Computer Monitor Output Video Input S-Video Composite Video Component Video Audio Input Audio Output	Computer signal TMDS Clock 27 MHz - 150 MHz  HDMI x 2 (HDCP compliant)  15-pin mini D-sub x 1  15-pin mini D-sub x 1 (shared with Monitor out)  15-pin mini D-sub x 1 (shared with Computer in 2)  N/A  RCA jack x 1  15-pin mini D-sub x2 (shared with computer in 1, in 2/Monitor out)  3.5mm stereo mini jack x 2, RCA jack (L/R) x 1  MIC-in 3.5mm mini jack x 1  3.5mm stereo mini jack x 1		
Connectors	Digital Input Computer Input 1 Computer Input 2 Computer Monitor Output Video Input S-Video Composite Video Component Video Audio Input Audio Output Network LAN Wired	Computer signal TMDS Clock 27 MHz - 150 MHz  HDMI x 2 (HDCP compliant)  15-pin mini D-sub x 1  15-pin mini D-sub x 1 (shared with Monitor out)  15-pin mini D-sub x 1 (shared with Computer in 2)  N/A  RCA jack x 1  15-pin mini D-sub x2 (shared with computer in 1, in 2/Monitor out)  3.5mm stereo mini jack x 2, RCA jack (L/R) x 1  MIC-in 3.5mm mini jack x 1  3.5mm stereo mini jack x 1  RJ-45 port  USB-A, IEEE802.11 b/g/n - optional wireless adapter required  Type A x 2 (PC-less presentation, wireless adapter)  Type B x 1 (USB display or mouse control)		
Connectors	Digital Input Computer Input 1 Computer Input 2 Computer Monitor Output Video Input S-Video Composite Video Component Video Audio Input Audio Output Network LAN Wired Network LAN Wireless	Computer signal TMDS Clock 27 MHz - 150 MHz  HDMI x 2 (HDCP compliant)  15-pin mini D-sub x 1  15-pin mini D-sub x 1 (shared with Monitor out)  15-pin mini D-sub x 1 (shared with Computer in 2)  N/A  RCA jack x 1  15-pin mini D-sub x2 (shared with computer in 1, in 2/Monitor out)  3.5mm stereo mini jack x 2, RCA jack (L/R) x 1  MIC-in 3.5mm mini jack x 1  3.5mm stereo mini jack x 1  RJ-45 port  USB-A, IEEE802.11 b/g/n - optional wireless adapter required  Type A x 2 (PC-less presentation, wireless adapter)		
	Digital Input Computer Input 1 Computer Input 2 Computer Monitor Output Video Input S-Video Composite Video Component Video Audio Input Audio Output Network LAN Wired Network LAN Wireless USB Control Terminals Power Supply	Computer signal TMDS Clock 27 MHz - 150 MHz  HDMI x 2 (HDCP compliant)  15-pin mini D-sub x 1  15-pin mini D-sub x 1 (shared with Monitor out)  15-pin mini D-sub x 1 (shared with Computer in 2)  N/A  RCA jack x 1  15-pin mini D-sub x2 (shared with computer in 1, in 2/Monitor out)  3.5mm stereo mini jack x 2, RCA jack (L/R) x 1  MIC-in 3.5mm mini jack x 1  3.5mm stereo mini jack x 1  RJ-45 port  USB-A, IEEE802.11 b/g/n - optional wireless adapter required  Type A x 2 (PC-less presentation, wireless adapter)  Type B x 1 (USB display or mouse control)		
	Digital Input Computer Input 1 Computer Input 2 Computer Monitor Output Video Input S-Video Composite Video Component Video Audio Input Audio Output Network LAN Wired Network LAN Wireless USB Control Terminals Power Supply Power Consumption	Computer signal TMDS Clock 27 MHz - 150 MHz  HDMI x 2 (HDCP compliant)  15-pin mini D-sub x 1  15-pin mini D-sub x 1 (shared with Monitor out)  15-pin mini D-sub x 1 (shared with Computer in 2)  N/A  RCA jack x 1  15-pin mini D-sub x2 (shared with computer in 1, in 2/Monitor out)  3.5mm stereo mini jack x 2, RCA jack (L/R) x 1  MIC-in 3.5mm mini jack x 1  3.5mm stereo mini jack x 1  RJ-45 port  USB-A, IEEE802.11 b/g/n - optional wireless adapter required  Type A x 2 (PC-less presentation, wireless adapter)  Type B x 1 (USB display or mouse control)  9-pin D-sub x 1 (RS-232 control)  AC100-120V / AC220-240V, 50/60Hz  330W		
	Digital Input Computer Input 1 Computer Input 2 Computer Monitor Output Video Input S-Video Composite Video Component Video Audio Input Audio Output Network LAN Wired Network LAN Wireless USB Control Terminals Power Supply Power Consumption Operating Temperature	Computer signal TMDS Clock 27 MHz - 150 MHz  HDMI x 2 (HDCP compliant)  15-pin mini D-sub x 1  15-pin mini D-sub x 1 (shared with Monitor out)  15-pin mini D-sub x 1 (shared with Computer in 2)  N/A  RCA jack x 1  15-pin mini D-sub x2 (shared with computer in 1, in 2/Monitor out)  3.5mm stereo mini jack x 2, RCA jack (L/R) x 1  MIC-in 3.5mm mini jack x 1  3.5mm stereo mini jack x 1  RJ-45 port  USB-A, IEEE802.11 b/g/n - optional wireless adapter required  Type A x 2 (PC-less presentation, wireless adapter)  Type B x 1 (USB display or mouse control)  9-pin D-sub x 1 (RS-232 control)  AC100-120V / AC220-240V, 50/60Hz  330W  41°F - 95°F (5°C - 35°C)		
	Digital Input Computer Input 1 Computer Input 2 Computer Monitor Output Video Input S-Video Composite Video Component Video Audio Input Audio Output Network LAN Wired Network LAN Wireless USB Control Terminals Power Supply Power Consumption	Computer signal TMDS Clock 27 MHz - 150 MHz  HDMI x 2 (HDCP compliant)  15-pin mini D-sub x 1  15-pin mini D-sub x 1 (shared with Monitor out)  15-pin mini D-sub x 1 (shared with Computer in 2)  N/A  RCA jack x 1  15-pin mini D-sub x2 (shared with computer in 1, in 2/Monitor out)  3.5mm stereo mini jack x 2, RCA jack (L/R) x 1  MIC-in 3.5mm mini jack x 1  3.5mm stereo mini jack x 1  RJ-45 port  USB-A, IEEE802.11 b/g/n - optional wireless adapter required  Type A x 2 (PC-less presentation, wireless adapter)  Type B x 1 (USB display or mouse control)  9-pin D-sub x 1 (RS-232 control)  AC100-120V / AC220-240V, 50/60Hz  330W		
	Digital Input Computer Input 1 Computer Input 2 Computer Monitor Output Video Input S-Video Composite Video Component Video Audio Input Audio Output Network LAN Wired Network LAN Wireless USB Control Terminals Power Supply Power Consumption Operating Temperature	Computer signal TMDS Clock 27 MHz - 150 MHz  HDMI x 2 (HDCP compliant)  15-pin mini D-sub x 1  15-pin mini D-sub x 1 (shared with Monitor out)  15-pin mini D-sub x 1 (shared with Computer in 2)  N/A  RCA jack x 1  15-pin mini D-sub x2 (shared with computer in 1, in 2/Monitor out)  3.5mm stereo mini jack x 2, RCA jack (L/R) x 1  MIC-in 3.5mm mini jack x 1  3.5mm stereo mini jack x 1  RJ-45 port  USB-A, IEEE802.11 b/g/n - optional wireless adapter required  Type A x 2 (PC-less presentation, wireless adapter)  Type B x 1 (USB display or mouse control)  9-pin D-sub x 1 (RS-232 control)  AC100-120V / AC220-240V, 50/60Hz  330W  41°F - 95°F (5°C - 35°C)		
	Digital Input Computer Input 1 Computer Input 2 Computer Monitor Output Video Input S-Video Composite Video Component Video Audio Input Audio Output Network LAN Wired Network LAN Wireless USB Control Terminals Power Supply Power Consumption Operating Temperature Dimensions (W x D x H)	Computer signal TMDS Clock 27 MHz - 150 MHz  HDMI x 2 (HDCP compliant)  15-pin mini D-sub x 1  15-pin mini D-sub x 1 (shared with Monitor out)  15-pin mini D-sub x 1 (shared with Computer in 2)  N/A  RCA jack x 1  15-pin mini D-sub x2 (shared with computer in 1, in 2/Monitor out)  3.5mm stereo mini jack x 2, RCA jack (L/R) x 1  MIC-in 3.5mm mini jack x 1  3.5mm stereo mini jack x 1  RJ-45 port  USB-A, IEEE802.11 b/g/n - optional wireless adapter required  Type A x 2 (PC-less presentation, wireless adapter)  Type B x 1 (USB display or mouse control)  9-pin D-sub x 1 (RS-232 control)  AC100-120V / AC220-240V, 50/60Hz  330W  41°F - 95°F (5°C - 35°C)  12.6" x 9.7" x 3.4" (excluding protruding parts)  Approximately 6.8 lbs.  UL 60950-1 / cUL FCC Part 15 subpart B class B		
Ratings & Warranty Connectors	Digital Input Computer Input 1 Computer Input 2 Computer Monitor Output Video Input S-Video Composite Video Component Video Audio Input Audio Output Network LAN Wired Network LAN Wireless USB Control Terminals Power Supply Power Consumption Operating Temperature Dimensions (W x D x H)	Computer signal TMDS Clock 27 MHz - 150 MHz  HDMI x 2 (HDCP compliant)  15-pin mini D-sub x 1  15-pin mini D-sub x 1 (shared with Monitor out)  15-pin mini D-sub x 1 (shared with Computer in 2)  N/A  RCA jack x 1  15-pin mini D-sub x2 (shared with computer in 1, in 2/Monitor out)  3.5mm stereo mini jack x 2, RCA jack (L/R) x 1  MIC-in 3.5mm mini jack x 1  3.5mm stereo mini jack x 1  RJ-45 port  USB-A, IEEE802.11 b/g/n - optional wireless adapter required  Type A x 2 (PC-less presentation, wireless adapter)  Type B x 1 (USB display or mouse control)  9-pin D-sub x 1 (RS-232 control)  AC100-120V / AC220-240V, 50/60Hz  330W  41°F - 95°F (5°C - 35°C)  12.6" x 9.7" x 3.4" (excluding protruding parts)  Approximately 6.8 lbs.		

Actual lamp life will vary by individual lamp based on environmental conditions, selected operating mode, user settings and usage. Hours of average lamp life specified are not guaranteed and do not constitute part of the product or lamp warranty. Lamp brightness decreases over time.

All specifications subject to change without notice.

3LCD and the 3LCD logo are registered trademarks of the Seiko Epson Corporation.

©2015 Hitachi America, Ltd. All Rights Reserved.

Hitachi America, Ltd.

Toll Free: 1.800.HITACHI • Email: dmd.info@hal.hitachi.com

Web: hitachi-america.us/projectors Blog: dmd.hitachi-america.us/blog









<sup>\*\*</sup> Actual filter life will vary by individual filter based on environmental conditions, selected operating mode, user settings and usage. Hours of average filter life specified are not guaranteed and do not constitute part of the product warranty.