SONY

## Data Projector VPL-CX6/CS6/EX1

Bright, Stylish and Spectacular in Action.



# An impressive lineup of projectors with superb brightness and fashionable design - the preferred choice for professional presentations.

The VPL-CX6, VPL-CS6, and VPL-EX1 are the latest additions to the Sony family of high-quality portable projectors that are ideal for handling presentations when you are always on the move.

Compact and lightweight, the VPL-CX6 provides a spectacular brightness of 2000 ANSI lumens\*, in addition to true XGA (1024 x 768) resolution and a full range of performance features. The VPL-CS6 gives you true SVGA (800 x 600) resolution with brightness of 1800 ANSI lumens, making it a cost-effective choice for smaller audiences and less complex graphical presentations. Sony also offers the entry-level VPL-EX1 for less demanding applications, with a brightness of

\*ANSI lumen is a measuring method of the American National Standard Institute IT7.228.

1500 ANSI lumens and true XGA (1024 x 768) resolution.





## Superb Brightness up to 2000 ANSI Lumens (VPL-CX6 only)

For superb brightness, these new Sony portable projectors use Sony's original Virtual Light system with a super-high-aperture liquid-crystal panel and a striking ultra-bright 165W UHP lamp. An elliptical reflector provides an extremely smooth surface that collects light with exceptional efficiency, and a concave lens provides a very small and precise light source. In combination, these innovations give you a bright, sharp, eye-pleasing image.

#### Short-Focal-Length Zoom Lens

The VPL-CX6 and VPL-CS6 models are equipped with an all-new zoom lens that has a focal length of 2.5m at 80 inches, enabling large-sized images to be projected, even in a limited space.

\*The focal length of the VPL-EX1 is 3.1 m at 80 inches.

## Cutting-Edge Style, Carry-On Portability

With simple, elegant cabinet designs, the VPL-CX6, VPL-CS6, and VPL-EX1 models take projector styling to new levels. Only the most commonly used buttons are located on the sleek top panel, giving the cabinet a flat, smooth appearance and making it easy to handle when you're in transit. Other controls and connectors are conveniently concealed behind a cover when not in use.

To lighten your load, all three models weigh less than 2.7 kg (5 lb 15 oz). And they're provided with a soft case, so your projector can be at your side and ready for action - anywhere, any time.

#### **Smart Presentations**

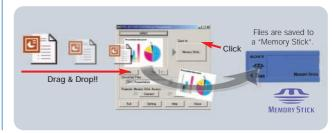
## Present with Memory Stick® Media (VPL-CX6 only)

Why count on an external computer? With high-performance Memory Stick media, including the new-format, higher-capacity Memory Stick PRO™ media, you can give PC-less presentations that run direct from your projector. Showing Microsoft PowerPoint presentations, TIFF and JPEG files, and

even digital photos<sup>¬</sup> is quick and easy. Control functions such as AutoRun and Start Up functions allow you to set up and start presenting instantly, without connecting to a PC - making your presentations look even more professional.



\* 1 Digital files complying with the DCF standard are supported.





#### Memory Stick Media Compatibility Chart

	Recording/Playback
Memory Stick Memory Stick (with memory select function) Memory Stick Duo	0
Memory Stick ROM	O *1
MagicGate Memory Stick MagicGate Memory Stick Duo	○*2
Memory Stick PRO	○ *3

- \* 1 Data stored in Memory Stick ROM is read-only and cannot be changed
- 2 Data recording/playback that requires MagicGate functions cannot be performed.
   3 Memory Stick PRO Media slot tested to support up to 1GB media capacity.
- Operation is not guaranteed for Memory Stick PRO beyond this capacity.

When using a "Memory Stick Duo" in VPL-CX6, always insert the "Memory Stick Duo" into the sold separately "Memory Stick Duo" adaptor. If you insert a "Memory Stick Duo" without the "Memory Stick Duo" adaptor, you may be unable to remove the

"Memory Stick Duo".

Not all types of Memory Stick media are guaranteed to operate

Memory Stick PRO features vary by and are dependent upon the design of host hardware devices

Memory Stick PRO Media slot:

- does not support high speed data transfer;
- does not support MagicGate copyright protection technology;
   does not support access control security function.

#### Easy File Preparation for Still Pictures and Movies (VPL-CX6 only)

You can easily create slide shows or on-screen movies by using a JPEG still-picture file or an MPEG-1 movie file. PowerPoint (PPT, PPS) presentations, BMP, TIFF and JPEG files can be edited and saved on Memory Stick media<sup>-1</sup> with drag-and-drop simplicity<sup>-2</sup> using the supplied Sony Projector Station software." Even files of different formats can be automatically combined into a single file.

- \* 1 Memory Stick media can display the following MPEG-1 movie formats: MPEG MOVIE, MPEG MOVIE EX. MPEG MOVIE CV. MPEG MOVIE HQ. MPEG MOVIE HQX, MPEG MOVIE AD, and MPEG1 from Sony VAIO® Giga Pocket™ devices (equivalent to a Video CD).
- \* 2 All files are converted to JPEG format.
- \* 3 Projector Station software is supplied with VPL-CX6 only. Projector Station software requirements: Microsoft Windows® 98, Windows 98 SE, Windows Me, Windows 2000 or Windows XP.

#### USB Compatibility, Remote-Control Convenience

The VPL-CX6, VPL-CS6, and VPL-EX1 projectors are all USBready. In addition, the VPL-CX6 and VPL-CS6 are supplied with

a dedicated remote-control unit (right photo) that offers an integrated wireless mouse function for point-and-click control of your USB-connected computer. The VPL-EX1 is equipped with a cardsize remote-control unit11.

Both remote-control units are equipped with keys that enable users to control multiple functions quickly and easily, providing seamless presentations that keep your audience involved.

\* 1 The card-size remote-control unit does not support the wireless mouse function



#### Projector Station Software (VPL-CX6 only)

Connect a PC running Sony Projector Station software<sup>11</sup> to your projector's USB port and you can select input and Picture Muting from your PC. And if your presentation materials have been assigned to the software beforehand, they can be opened instantly.

\* 1 Projector Station software is supplied with VPL-CX6 only. Projector Station software requirements: Microsoft Windows® 98, Windows 98 SE, Windows Me, Windows 2000 or Windows XP.

#### Wide Range of Powerful Inputs

The VPL-CX6, VPL-CS6, and VPL-EX1 projectors have built-in scan converters, so they can accept composite video, component video or RGB video input signals. The VPL-CX6 and VPL-EX1 also accept PC signals up to SXGA+, while the VPL-CS6 accepts signals up to XGA resolution.

#### Additional Professional Features

#### On-Board Audio Support

An audio amplifier and speaker are included, so you can provide audio in your presentations without adding an external amp and speaker system.

#### On-Screen Display in 13 Languages

The on-screen display for projector control is available in thirteen

languages: English, Dutch, French, Italian, | German, Spanish, Portuguese, Russian, Swedish, Norwegian, Japanese, Chinese, and Korean. You can also alter the screen position and colour of the display to suit your preference.



#### Password-Authentication System

This function restricts unauthorised use of the projector. Once a password has been set, the VPL-CX6, VPL-CS6, and VPL-EX1 cannot be used without it.

#### 4X Digital Zoom

#### Freeze function

#### Picture Muting function<sup>11</sup>

\* 1 The supplied remote control unit of the VPL-EX1 does not have this function

#### **Intelligent Auto Setup**

Ready to present? Just turn on the power and your projector initiates a host of sophisticated functions. Your previous settings are held in memory and can be recalled automatically.

#### **Powered Lens Protector**

When power is switched on, the powered lens protector opens automatically. You'll never waste time looking for a missing lens cover again it's always safe on your projector.



### Powered Tilt Adjuster and Auto Keystone Correction

A power-operated tilt adjuster sets the projector's shooting angle, and keystone distortion is automatically corrected according to the tilt angle. The tilt angle is adjustable from the remote-control unit and the new setting is retained in memory. Keystone distortion can be corrected up to 15 degrees. This means you can project images with correct geometry even where installation space is limited.







Powered tilt

Auto Keystone

#### Smart APA (Auto Pixel Alignment)

A Smart APA function automatically sizes and adjusts your image display for optimum picture performance - allowing you to concentrate on your presentation, rather than time-wasting technical adjustments.

#### Auto Input Search

Because the VPL-CX6, VPL-CS6, and VPL-EX1 models can automatically detect the presence of a connected input signal, images are projected instantly the moment you turn on the power or push the input button.

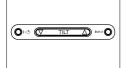


#### Specifications

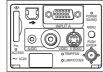
opecinications	VPL-CX6	VPL-CS6	VPL-EX1			
OPTICAL						
Projection system	3 LCD panels, 1 lens projection system					
LCD panel	0.7-inch p-Si TFT LCD panel with	0.7-inch p-Si TFT LCD panel with				
	Micro Lens Array, 2,359,296 pixels	1,440,000 pixels	Micro Lens Array, 2,359,296 pixels			
	(786,432 pixels x 3)	(480,000 pixels x 3)	(786,432 pixels x 3)			
Projection lens	1.2 times zoom lens, F1.8	3 to 2.1, f23.0 to 27.6 mm	1.2 times zoom lens, F1.8 to 2.15, f28.2 to 33.8 mm			
Lamp		165 W UHP lamp				
Screen coverage		40 to 150 inches*1				
Light output	2000*2 ANSI lumens*3	1800*2 ANSI lumens*3	1500*2 ANSI lumens*3			
Throwing distance						
(Screen size*1)	101.15.4	151 10 (101 (05 1)				
40-inch		3.9 to 4.9 feet)	1.5 to 1.9 m (4.9 to 6.2 feet)			
60-inch		6.2 to 7.6 feet)	2.3 to 2.9 m (7.5 to 9.5 feet)			
80-inch		8.2 to 9.8 feet)	3.1 to 3.8 m (10.2 to 12.5 feet)			
100-inch	,	0.5 to 12.5 feet)	3.9 to 4.8 m (12.8 to 15.7 feet)			
120-inch	· ·	2.5 to 15.1 feet)	4.7 to 5.7 m (15.4 to 18.7 feet)			
150-inch SIGNALS	4.7 (0 5.7 III (1:	5.4 to 18.7 feet)	5.9 to 7.2 m (19.4 to 23.6 feet)			
Colour system	NTSC	PAL, SECAM, NTSC 4.43, PAL-M,	PΔI -N			
Resolution	VIDEO: 750 TV lines,	VIDEO: 600 TV lines,	VIDEO: 750 TV lines,			
	RGB: 1024 x 768 pixels	RGB: 800 x 600 pixels	RGB: 1024 x 768 pixels			
Acceptable computer signals	RGB (fH: 19 to 92 kHz, fV: 48 to 92 Hz	RGB (fH: 19 to 72 kHz, fV: 48 to 92 Hz	RGB (fH: 19 to 92 kHz, fV: 48 to 92 Hz			
	(up to SXGA + (fv : 60Hz)))	(up to XGA + (fv : 85Hz)))	(up to SXGA + (fv : 60Hz)))			
A I . I I	45 1.11					
Acceptable video signals  GENERAL	15 KHZ COMPONE	ent 50/60 Hz system, composite	video, 17C video			
Speaker		Max. 1 W (mono)				
Power requirements	-	AC 100 to 240 V, 50/60 Hz				
Power consumption	Max. 240 W, Standby 7 W		Standby 5 W			
Operating temperature	Wax. 240 W, Staridby 7 W	0 to 35 °C (32 to 95 °F)	Stariaby 5 W			
Operating humidity		35 to 85 %				
Dimensions	285 (W) x 68	(H) x 228 (D) mm (11 1/4 x 2 3/4	x 9 inches)*4			
Mass	200 (11) 11 00	Approx. 2.7 kg (5 lb 15 oz)	,			
Heat dissipation		819 BTU				
INPUTS						
VIDEO IN						
Composite	Phono, 1.0 Vp-p $\pm 2$ dB, sync negative, 75 $\Omega$					
Y/C IN	Mini DIN 4-pin					
Υ	1.0 Vp-p $\pm 2$ dB, sync negative, 75 $\Omega$					
С	Burst 0.286 Vp-p $\pm 2$ dB (NTSC), 75 $\Omega$ or 0.3 Vp-p $\pm 2$ dB (PAL), 75 $\Omega$					
INPUT A						
Analog RGB/Component						
R/R-Y	0.7 Vp-p $\pm 2$ dB, positive, 75 $\Omega$					
G	0.7 Vp-p $\pm 2$ dB, positive, 75 $\Omega$					
G with Sync/Y	1.0 Vp-p $\pm 2$ dB, sync negative, 75 $\Omega$					
B/B-Y	0.7 Vp-p $\pm 2$ dB, positive, 75 $\Omega$					
SYNC/HD	101.50% - 111.50 - 100 - 111.50					
Composite sync	1.0 to 5.0 Vp-p, high impedance positive/negative 1.0 to 5.0 Vp-p, high impedance positive/negative					
Horizontal sync VD	1.0 to 5.0	v vp-p, mgn impedance positive	педанче			
Vertical sync	1.0 to 5.0 Vp-p, high impedance positive/negative					
"Memory Stick" slot	х1 —					
USB		Up (B type female)				
AUDIO IN	Stereo mini ja	ck, 500 mV rms, impedance mo	re than 47 kΩ			
SAFETY REGULATIONS	UL, cUL, FCC Class B	, IC Class B, NEMKO, CE (LVD), (	CE (EMC), C-Tick, CCC			
SUPPLIED ACCESSORIES	Remote Commander, Monitor Cable, USB Cable: A type to B type, Soft Case, AA size Battery (2), Air Filter, AC Power Cord, Operation Manual, Quick Reference Sheet, CD-ROM	Remote Commander, Monitor Cable, USB Cable: A type to B type, Soft Case, AA size Battery (2), Air Filter, AC Power Cord, Operation Manual, Quick	Remote Commander, Monitor Cable, Soft Case, Lithium Battery CR2025 (1), Air Filter, AC Power Cord, Operation Manual, Quick Reference Sheet,			
	(Application Software) Socurity Jahol	Poforonco Shoot Socurity Jahol	Manual, Quick Reference Sheet,			

Manual, uuck Reterence Sheet, U3-40W | Cord, operation Manual, uuck | Reference Sheet, U3-40W | Cord, operation Manual, uuck | Manual, uuck | Reference Sheet, Security label | Security label | 1 Viewable area, measured diagonally. \*2 When the Lamp Mode is set to \*High\*. \*3 ANSI lumens is a measuring method of the American National Standards Institute IT7.228. \*4 Excluding all protruding parts.

#### Control Panel



#### Connector Panel





VPL-CS6

#### Preset Data of Input Signals

Memory			Preset Signal		fH	fV	H/V
		No.	1103	or orginal	(kHz)	(Hz)	Polarity
		1	Video 60 Hz		15.734	59.940	-
		2	Video 50 Hz		15.625	50.000	-
		3	15 K RGB/Component 60 Hz		15.734	59.940	S on G
		4	15 K RGB/Component 50 Hz		15.625	50.000	S on G
		5					
		6	640 x 350	VGA mode 1	31.469	70.086	P/N
		7		VGA VESA 85 Hz	37.861	85.080	P/N
		8	640 x 400	PC-9801 Normal	24.823	56.416	N/N
		9		VGA mode 2	31.469	70.086	N/P
		10		VGA VESA 85 Hz	37.861	85.080	N/P
		11	640 x 480	VGA mode 3	31.469	59.940	N/N
	VPL-CS6	12		Macintosh 13"	35.000	66.667	N/N
		13		VGA VESA 72 Hz	37.861	72.809	N/N
		14		VGA VESA 75 Hz	37.500	75.000	N/N
		15		VGA VESA 85 Hz	43.269	85.008	N/N
		16	800 x 600	SVGA VESA 56 Hz	35.156	56.250	P/P
≨		17		SVGA VESA 60 Hz	37.879	60.317	P/P
Ę		18		SVGA VESA 72 Hz	48.077	72.188	P/P
1% 1%		19		SVGA VESA 75 Hz	46.875	75.000	P/P
Ę		20		SVGA VESA 85 Hz	53.674	85.061	P/P
VPL-CX6/VPL-EX1		21	832 x 624	Macintosh 16"	49.724	74.550	N/N
3		22	1024 x 768	XGA VESA 43 Hz	35.524	86.958	P/P
		23		XGA VESA 60 Hz	48.363	60.004	N/N
		24		XGA VESA 70 Hz	56.476	69.955	N/N
		25		XGA VESA 75 Hz	60.023	75.029	P/P
		26		XGA VESA 85 Hz	68.677	84.997	P/P
		27	1152 x 864	SXGA VESA 70 Hz	63.995	70.019	P/P
		28		SXGA VESA 75 Hz	67.500	75.000	P/P
		29		SXGA VESA 85 Hz	77.487	85.057	P/P
		30	1152 x 900	Sunmicro LO	61.795	65.960	N/N
		31		Sunmicro HI	71.713	76.047	C Neg
		32	1280 x 960	SXGA VESA 60 Hz	60.000	60.000	P/P
		33		SXGA VESA 75 Hz	75.000	75.000	P/P
		34	1280 x 1024	SXGA VESA 43 Hz	46.433	86.872	P/P
		35		SGI-5	53.316	50.062	S on G
		36		SXGA VESA 60 Hz	63.974	60.013	P/P
		37		SXGA VESA 75 Hz	79.976	75.025	P/P
		38		SXGA VESA 85 Hz	91.146	85.024	P/P
	52		1400 x1050	SXGA +60 Hz	63.981	60.02	N/N

<sup>\*</sup> Contact your local Sony sales office if you would like to input a signal not listed in the above chart.

#### **Optional Accessories**

Projector Lamp (for replacement) LMP-C150

Signal Cables SMF-402 (HD D-sub 15-pin to HD D-sub phono x 3, for component signal)



LMP-C150

Lead-free solder is used for soldering.
 Halogenated flame retardants are not used in cabinets.
 Polystyrene foam for the packaging cushions is not used in packaging.