

**3LCD** Laser Projector

SON

# VPL-FH65/FH60

**3LCD** Installation Projector







нопі

# Bright, Beautiful Images with Low Running Costs, Minimal Maintenance, and Flexible Installation

Because no two organizations are alike. Sony aims to meet diverse installation and budget requirements with its range of professional laser and lamp projectors. There are models to suit every commercial, academic, large-scale, and entertainment application. The VPL-FHZ65, VPL-FHZ60 and VPL-FHZ57 laser projectors are ideal for a wide range of business and education applications. Their powerful Z-Phosphor<sup>™</sup> laser light source is teamed with Sony's advanced 3LCD projection engine to deliver extremely bright, rich, and stable colors. For applications better-suited to lampbased projection, the VPL-FHZ65, VPL-FHZ60 and VPL-FHZ57 projectors offer cost-effective options that nevertheless deliver high-quality performance. You can choose brightness of 6,000 lumens (VPL-FHZ65/FH65), 5,000 lumens (VPL-FHZ60/FH60) or 4,100 lumens (VPL-FHZ57) with WUXGA resolution images, and each model uses BrightEra panel technology to reproduce natural and vivid color. All of these projectors are designed to deliver enhanced picture guality with advanced features such as Reality Creation and Contrast Enhancer- both of these technologies are already used by Sony's home theater projection systems for high-end consumer entertainment. The Reality Creation engine analyzes and processes every input signal to refine detail, clarity, and sharpness for naturally up-scaled image. The Contrast Enhancer feature expands the perceived dynamic range of the signal in real-time. Both features contribute to enhancing the visual experience wherever these projectors are installed. The laser projectors (VPL-FHZ65/FHZ60/ FHZ57) pack all the benefits of laser technology into a blend-in design. A laser light source means avoiding lamprelated problems: lamps need to slowly warm up and cool down, they limit the tilt angle, and typically they force a compromise between high brightness and high resolution. The VPL-FHZ65, VPL-FHZ60 and VPL-FHZ57 deliver instant on/ off. Turn the projector on and you have immediate full brightness. Turn it off and you're done. You're not even limited in the number or duration of on/off cycles. It's the total convenience that today's users expect. All four models have a built-in, HDBaseT<sup>TM</sup> interface, enabling easier connectivity and reducing total system cost by using single category cable which runs all the video, audio, control, and IP signals up to 328 ft' (100 m). These projectors also have a new integrated terminal cover design which allows installation without any visible cable runs from any angle. The integrated cover also helps you to manage cables without attaching any external cable cover boxes (avoiding a bulky installation). In addition, these projectors have a wide powered lens shift, which allows their installation in challenging environments. And each can be combined with wide variety of optional lenses to suit specific installation requirements. Available optional lenses include 0.65:1 short throw and tele-zoom with a throw range of up to 4.84:1, with a bayonet lens mounting system for easier, quicker lens interchange. Offering a stylish blend-in design, tidy cable management, and low fan noise, these five projectors can fit smoothly into almost any environment - from entertainment venues to academic institutions to corporate spaces.



For business



For academic use



For entertainment

# Slim, Attractive, Blend-in Design

The slim, stylish case design features a flat top surface that blends in discreetly when the projector is ceiling mounted. The clean appearance is accentuated by a new terminal cover that reduces cable clutter.

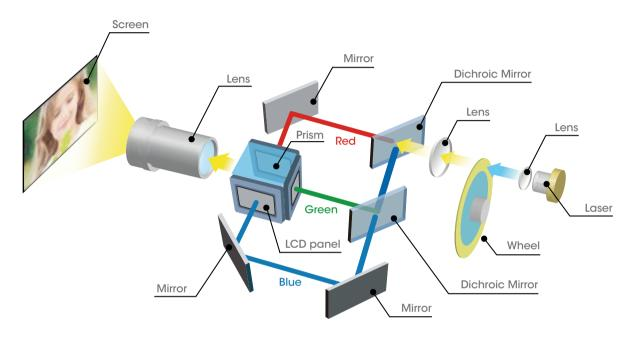


# High Image Quality

#### VPL-FHZ65/FHZ60/FHZ57

## Very High Image Quality with 3LCD Projection System and Z-Phosphor Laser Light Source

Combining a Z-Phosphor laser light source with a 3LCD optical system, the ground-breaking VPL-FHZ65, VPL-FHZ60 and VPL-FHZ57 projectors generate a powerful 6,000 lumens, 5,000 lumens and 4,100 lumens respectively of color light output at WUXGA resolution. Each projector's light engine uses blue laser as its light source, which excites a phosphorous material that in turn creates white light. The white light is delivered to the 3LCD optical system, which generates constant, vibrant RGB color through a color-splitting process. This produces brightness sufficient for a broad range of commercial, academic, and entertainment applications.



#### VPL-FHZ65/FHZ60/FHZ57 VPL-FH65/FH60

### Crisp, Detail-packed WUXGA Resolution Images

These projectors deliver an amazing WUXGA resolution (1920 x 1200), which exceeds Full-HD resolution (1920 x 1080). It also allows projection in a wider display range. More information can be displayed on screen, so you can see the whole page without scrolling. Extremely clear and detailed high-quality images are projected, even on a large screen, and native Full-HD images can be projected full screen. These ground-breaking projectors are the ultimate tool for projecting images in a range of applications requiring exceptional detail.





WXGA picture quality



WUXGA picture quality

Simulated images Licensed by Tokyo Tower

#### VPL-FHZ65/FHZ60/FHZ57 VPL-FH65/FH60

## **Advanced Picture Refinement Technologies**

### See Extreme Clarity in Every Pixel

Developed for Sony's home theater projectors, the Reality Creation function has now been adapted for the VPL-FHZ65, VPL-FHZ60, VPL-FHZ57, VPL-FH65 and VPL-FH60. It reproduces the texture and color of the original WUXGA signal by restoring missing information lost during packaging of the original contents to disk and broadcast transmission.



Picture patterning based on 10 years of accumulated expertise

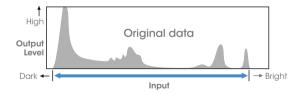
Simulated images

## Dynamic Image with High Contrast

The Contrast Enhancer function automatically adjusts the contrast for optimum viewing. It compensates for dark and bright parts of an image by analyzing the signal component of each scene in real time to enhance contrast.









Simulated images



# Good TCO & Energy Efficient

#### VPL-FHZ65/FHZ60/FHZ57

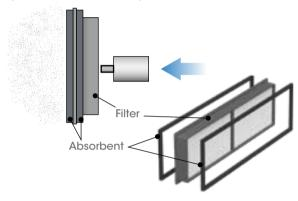
#### Up to 20,000 Hours<sup>\*</sup> of Virtually Zero Maintenance Operation

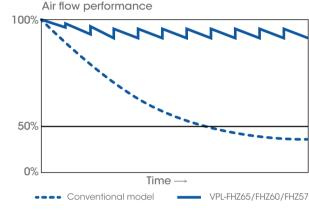
Thanks to its Z-Phosphor laser light source with control technology, long-life LCD panel, and advanced filter system, the laser projectors (VPL-FHZ65/FHZ60/FHZ57) offer up to 20,000 hours\* of operation without maintenance or replacement. Virtually zero maintenance requirements and a range of energy-saving features reduce total lifetime ownership costs compared with conventional projectors.

\* Actual hours may vary depending on usage environment.

## VPL-FH265/FH260/FH257 VPL-FH65/FH60 Hassle-free Automatic Filter Cleaning

Now you can focus on great-looking images instead of arduous maintenance tasks. A new automated filter cleaning system removes dust every 100 hours.





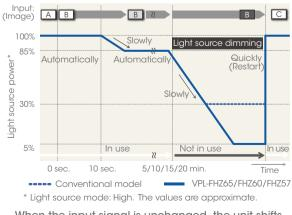
#### Simulated images

#### **Energy-efficient Functions**

#### VPL-FHZ65/FHZ60/FHZ57

Auto Dimming Mode

The laser projectors are equipped with a light source dimming function. After 10 seconds of a static signal feed, the light source dims by approximately 15% which is barely noticeable. If the VPL-FHZ65, VPL-FHZ60 and VPL-FHZ57 are left powered on while not in use, after a set period of time the unit will automatically detect no change of signal input and will dim the light source to as low as approximately 5% of original brightness to significantly reduce energy consumption.



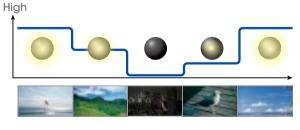
When the input signal is unchanged, the unit shifts into dimming mode

#### VPL-FHZ65/FHZ60/FHZ57

#### Auto Light Source Control for Energy Saving

The brightness of the light source's output is automatically adjusted depending on the brightness of the projected image, to avoid unnecessary power consumption. When showing darker images that don't require high brightness, the light source output decreases.

Light source drive

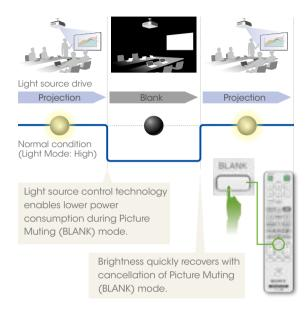


Simulated images

#### VPL-FHZ65/FHZ60/FHZ57 VPL-FH65/FH60

#### Blank (Picture Muting)

The projectors can temporarily disable video signal output. This function can be easily operated with just the touch of a button on the supplied Remote Commander unit. In addition, this function allows blank image projection with low power consumption using light source control technology.

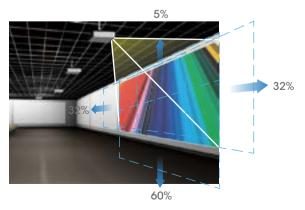


Simulated images

# Installation Advantages

VPL-FH265/FH260/FH257 VPL-FH65/FH60
Powered Lens Shift Function\*

All of these projectors have a Lens Shift function. Using this function, the position of the projected image can be moved vertically by -32% to +32% and horizontally by -5% to +60%. Images can be easily adjusted to the desired settings during installation. With this exceptional shift range, the projectors can be installed in ways to maximize performance even in the most difficult environments.



\* Depends on lens

Simulated images

## VPLFHIZ65/FHIZ60/FHIZ57 VPLFH65/FH60 Included Powered Standard Zoom Lens Plus Wide Choice of Lens Options

Installation flexibility is increased by a wide range of compatible lens options to suit virtually any size of room and throw requirement. The quick-release bayonet mount simplifies quick lens exchange.

# VPL-FHZ65/FHZ60/FHZ57 Tilt Angle-free

Enjoy greater installation flexibility by positioning the projector freely at any angle – on its side or even upside down.



#### simulated images

# VPLFH265/FH260/FH257 VPLFH65/FH60 Simple Installation with HDBaseT

HDBaseT is a multi-signal transmission system via a single cable, which simplifies the installation task. It cuts total system cost by reducing not just cabling requirements but also the number of required signal extenders and receiver boxes.

One Cat5e/6 cable can run up to 100 meters, reducing the number of cable runs and eliminating the need for signal extenders. And fewer signal extenders and receiver boxes mean fewer potential points of failure. In addition, Cat5e/6 cables are much easier to terminate than cables such as HDMI, and therefore can be simply and quickly terminated even onsite during the installation process.



#### VPL-FHZ65/FHZ60/FHZ57 VPL-FH65/FH60

## Project onto Non-flat Surfaces with Image Warping

Easily correct image geometry for natural-looking projections, even on convex or concave surfaces. Corner and edge correction can be easily adjusted with the supplied remote and onscreen menu.





Four corners correction

Four sides correction Simulated images

6

#### VPL-FHZ65/FHZ60/FHZ57 VPL-FH65/FH60

## **Create Supersize Displays with Edge Blending**

Seamlessly join accurately color-matched images from multiple projectors, simplifying the creation of stunning supersize displays for retail, corporate, and live event applications.



Simulated images

## VPL-FHZ65/FHZ60/FHZ57 VPL-FH65/FH60 **Super Quiet Operation Noise**

The VPL-FHZ65, VPL-FHZ60 and VPL-FHZ57 are industry's quietest\*1 laser-phosphor 3LCD projector. Low fan noise\*2 ensures discreet, unobtrusive operation in quiet environments, from museums and galleries to lecture theaters.

- \*1 As of September 2015
- \*2 VPL-FHZ65/FHZ60: 34 dB/28 dB (Light Mode: High/Standard) VPL-FHZ57 : 33 dB/28 dB (Light Mode: High/Standard) VPL-FH65/FH60 : 35 dB/28 dB (Lamp Mode: High/Standard)

#### VPL-FHZ65/FHZ60/FHZ57 VPL-FH65/FH60

#### **Professional Calibration**

The projectors offer a professional calibration function to adjust the hue, saturation and brightness of each target color to get exactly the picture you want. With this capability, you can tweak the images to perfection.



Hue

Simulated images

In addition to that, the projectors adjust the color space for red, green and blue, tweak the images according to installation condition.

# **User Advantages**

#### VPL-FHZ65/FHZ60/FHZ57

## **Constant Brightness Mode for Stable Projection**

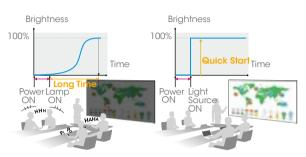
Constant brightness mode allows you to maintain brightness throughout the expected 20,000\* hour life by driving each laser projector at reduced light output. This is useful for applications including museums, conference rooms, or even classrooms where you want to maintain a consistent visual experience for the audience.

\* Actual hours may vary depending on usage environment.

#### VPL-FHZ65/FHZ60/FHZ57

#### Save Time with Every Presentation

The laser projectors deliver instant on/off. Turn the unit on and vou have immediate full brightness. Turn it off and vou're done. You're not even limited in the number or duration of on/off cycles. It's the total convenience that today's users expect.



Conventional lamp model

VPL-FHZ65/FHZ60/FHZ57

Simulated images

## VPL-FHZ65/FHZ60/FHZ57 VPL-FH65/FH60 **Picture Mode**

New modes ensure great-looking pictures in any presentation conditions. Select Standard, Dynamic, Brightness Priority, or Multi-screen Picture mode for optimized image quality, with any source and in every room.

#### VPL-FHZ65/FHZ60/FHZ57 VPL-FH65/FH60

### Simple Setup with Friendly New Installation Menu

You can use the remote commander to easily adjust projector settings, including warping and edge blending.

## VPL-FHZ65/FHZ60/FHZ57 VPL-FH65/FH60 **Project Side by Side**

Project images from two inputs at the same time-it's ideal for applications such as video conferencina and medical training where two images need to be seen simultaneously.

VPL-FHZ65/FHZ60/FHZ57 VPL-FH65/FH60 **Closed Captioning** 

Official teletext broadcasting, developed by the NCI, USA

### VPL-FHZ65/FHZ60/FHZ57 VPL-FH65/FH60 Network and Control

Controls and monitors projector status Compatible with various control systems



# **OPTIONAL LENSES**

Projection lens	VPLL-3007	VPLL-Z3009	VPLL-Z3024	VPLL-Z3032	
	<b>C</b>	<b>S</b>			
Throw ratio	0.65:1	0.85:1 to 1.0:1	2.34:1 to 3.19:1	3.18:1 to 4.84:1	
Zoom / Focus	— / Manual	Manual / Manual	Powered / Powered	Powered / Powered	
Lens shift	Vertical: Upward 10% to Downward 5% Horizontal: Right 4% to Left 4%	Vertical: Upward 50% to Downward 5% Horizontal: Right 24% to Left 24%	Vertical: Upward 60% to Downward 5% Horizontal: Right 32% to Left 32%	Vertical: Upward 60% to Downward 5% Horizontal: Right 32% to Left 32%	
Aperture	f/1.75	f/1.85 to 2.1	f/2.00 to 2.30	f/2.00 to 2.40	
Screen size*	60" to 300"	60" to 300"	40" to 600"	40" to 600"	
Dimensions	W 150 x H 150 x D 222 mm	W 150 x H 150 x D 217 mm	W 97 x H 105 x D 177 mm	W 97 x H 105 x D 177 mm	
Mass	1.7 kg	1.7 kg	1.2 kg	1.2 kg	

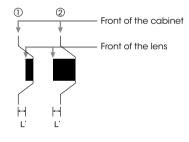
\* Viewable area, measured diagonally.

## LENS THROW RATIO CHART

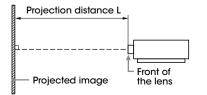


# The distance L is between the front of the lens (center) and the front of the cabinet.

. ,	iit: mm (inches)	
Lens		Туре
Standard lens	1.2 (1/6)	2
VPLL-3007	52.4 (2 1/16)	2
VPLL-Z3009	51.2 (2 1/32)	2
VPLL-Z3024	9.9 (3/8)	2
VPLL-Z3032	9.9 (3/8)	2



#### Unit: m (inches) Projection image size Projection distance L Width x Height VPLL-3007 VPLL-Z3009 VPLL-Z3024 VPLL-Z3032 1.72 x 1.08 80-inch 2.36 - 3.86 1 09 1.44 - 1.69 4.00 - 5.48 5.45 - 8.32 (2.03 m) (68 x 42) (93 - 152) (43) (57 – 66) (158 - 215) (215 - 327) 6.84 - 10.43 100-inch 2.15 x 1.35 2.96 - 4.84 1.82 – 2.13 5.03 - 6.87 1.38 (117 - 191) (72 - 84) (2.54 m) (85 x 53) (54) (198 - 270) (270 - 410) 8.24 - 12.55 120-inch 2.58 x 1.62 3.57 - 5.82 1.67 2.20 - 2.57 6.05 - 8.27 (3.05 m) (102 x 64) (141 – 229) (66) (87-101) (238 - 325) (325 – 494) 10.33 - 15.72 150-inch 3.23 x 2.02 4.47 - 7.29 2.11 2.76 - 3.23 7.59 - 10.36 (3.81 m) (127 x 79) (176 – 287) (83) (109 - 127) (299 - 408) (407 – 619) 3.70 - 4.34 10.15 - 13.85 13.82 - 21.00 200-inch 4.31 × 2.69 5.97 - 9.73 2.83 (5.08 m) (170 × 106) (235 - 383) (112) (146 - 170) (400 – 545) (544 - 827)



# INSTALLATION DIAGRAM

# PRESET SIGNAL CHART

# **OPTIONAL ACESSORIES**

# **Computer Signal**

		Input connector		
Resolution	fH [kHz]/ fV [Hz]	RGB⁺¹	DVI-D'2/HDMI'4/ Digital Interface Adaptor BKM- PJ10'7/3G-SDI INPUT Adaptor BKM-PJ20'7	
640 x 350	31.5/70 37.9/85	•		
	31.5/70		<u> </u>	
640 x 400	37.9/85		<u> </u>	
	31.5/60			
	35.0/67			
640 x 480	37.9/73			
040 x 400	37.5/75			
	43.3/85			
	35.2/56		_	
	37.9/60			
800 x 600	48.1/72		-	
000 x 000	46.9/75		_	
	53.7/85		_	
832 x 624	49.7/75	ě	_	
	48.4/60	, in the second	•	
	56.5/70	ě	-	
1024 x 768	60.0/75		_	
	68.7/85	•	_	
	64.0/70	•	_	
1152 × 864	67.5/75	•	_	
	77.5/85	•	_	
1152 x 900	61.8/66	•	_	
1000 0/0	60.0/60	•	•	
1280 x 960	75.0/75	•	_	
	64.0/60	•	•	
1280 x 1024	80.0/75	•	_	
	91.1/85	•	_	
1400 x 1050	65.3/60	•	•	
1600 x 1200	75.0/60	•		
1280 x 768	47.8/60	•	•	
1280 x 720	45.0/60	•	●*2	
1920 x 1080	67.5/60		•*2	
1366 x 768	47.7/60	•	•	
1440 x 900	55.9/60	•	•	
1680 x 1050	65.3/60			
1280 x 800	49.7/60			
1920 x 1200	74.0/60	•*1	•*1	
1600 x 900	60.0/60	•*1	●*1	

# Video Signal

	fV [Hz]	Input connector			
Signal		VIDEO/ S VIDEO	INPUT A	INPUT B/ INPUT C/ INPUT D	
NTSC	60	•	—	—	
PAL/SECAM	50	•	—	—	
480i	60	—	•	•	
576i	50	—	•	•	
480p	60	—	•	•	
576p	50	—	•	•	
1080i	60	—	•	•	
1080i	50	—	•	•	
720p	60	—	•	●*2	
720p	50	—	•	•	
1080p	60	—	—	●*2	
1080p	50	—	—	•	
1080p	24	—	—	•	

\*1: Available for VESA Reduced Blanking signals only.

\*2: INPUT B is determined as a computer signal; INPUT C/INPUT D is determined as a video signal.

 When a signal other than the signals listed in the table is input, the picture may not be displayed properly.

 An input signal meant for a screen resolution that differs from that of the panel will not be displayed in its original resolution. Text and lines may be uneven

• Some actual value may differ slightly from the design values given in the table.

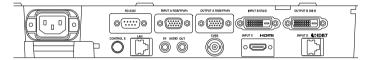


LMP-F370 Projector Lamp



LMP-F280 Projector Lamp

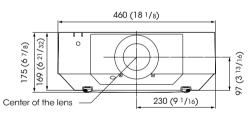
## **CONNECTOR PANELS**



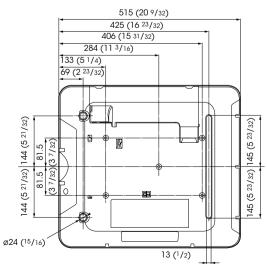
# DIMENSIONS



Unit: mm (inches)



## Bottom



# **SPECIFICATIONS**

		VPL-FHZ65	VPL-FHZ60	VPL-FHZ57	VPL-FH65	VPL-FH60	
Display system		3 LCD system					
Display device	Size of effective display area	0.76" (19 mm) x 3 BrightEra LCD Panel, Aspect ratio: 16:10			0.76" (19 mm) x 3 BrightEra LCD Panel, Aspect ratio: 16:10		
	Number of pixels	6,912,000 (1920 x 1200 x 3	3) pixels				
Projection lens*1	Zoom	Powered (Approx. x 1.6)		Powered (Approx. x 1.6)			
	Focus	Powered			Powered		
	Lens shift	Powered, Vertical: -5%, +60%, Horizontal: +/-32%			Powered, Vertical: -5%, +60%, Horizontal: +/-32%		
	Throw ratio	1.39:1 to 2.23:1					
ight source		Laser diode			High pressure mercury lamp 370 W type	High pressure mercury la 280 W type	
ecommended lan	np replacement time*2	_			3,000 H / 4,000 H (Lamp m		
	placement cycle (Max.)*2	20,000 H (service maintenance)					
Screen size							
Light output (Mode	High (Standard)	40" to 600" (1.02 m to 15.24 m) (measured diagonally)           6,000 lm / 4,000 lm         5,000 lm / 3,500 lm           4100 lm / 3000 lm         6,000 lm / 4,400 lm					
0 1 (	(Mode: High / Standard)	6,000 lm / 4,000 lm	5,000 lm / 3,500 lm	4100 lm / 3000 lm	6,000 lm / 4,400 lm	5,000 lm / 3,200 lm	
<u> </u>			3,000 1117 3,300 111	4100 Im / 3000 Im		3,000 1117 3,200 111	
,	III white / full black)	10,000:1 2,000:1					
)isplayable canning	Horizontal	15kHz to 92kHz					
requency	Vertical	48Hz to 92Hz					
Display resolution		Maximum display resolution: 1920 x 1200 dots*4					
	Video signal input	NTSC, PAL, SECAM, 480/60i, 576/50i, 480/60p, 576/50p, 720/60p, 720/50p, 1080/60i, 1080/50i The following items are available for digital signal only; 1080/60p, 1080/50p, 1080/24p					
Color system		NTSC3.58, PAL, SECAM, NTSC4.43, PAL-N, PAL-N, PAL60					
Keystone correction	n (Max.)	Vertical: +/- 30 degrees					
		Horizontal: +/- 30 degrees					
OSD language		24-languages (English, Dutch, French, Italian, German, Spanish, Portuguese, Turkish, Polish, Russian, Swedish, Norwegian, Japanese, Simplified Chinese, Traditional Chinese, Korean, Thai, Vietnamese, Arabic, Farsi, Finnish, Indonesian, Hungarian, Greek)					
Computer and	INPUT A	RGB / Y Ps PR input connector: Mini D-sub 15-pin (female), Audio input connector: Stereo mini jack					
ideo signal	INPUT B	DVI input connector: DVI-D 24-pin (single link), HDCP support, Audio input connector: Shared with INPUT A					
nput/output	INPUT C	HDMI input connector: HDMI 19-pin, HDCP support, Audio input connector: HDMI audio support					
	INPUT D	HDBaseT interface connector: RJ45, 4 play (Video, Audio, LAN, Control)					
	VIDEO IN	Video input connector: BNC, Audio input connector: Shared with input A					
	OUTPUT A	Monitor output for Input A Connector: Mini D-sub 15-pin (female), Audio output connector: Stereo mini jack					
	OUTPUT B						
Control signal input		Monitor output for Input B Connector: DVI-D 24-pin (single link), HDCP not supported, Audio output, Monitor out connector: Stereo mini jack RS-232C connector: D-sub 9-pin (male), LAN connector: RJ45, 10BASE-T / 100BASE-TX, IR (Control S) connector: Stereo mini jack, Plug in power DC 5 V					
Control signal inpu	· · · · · · · · · · · · · · · · · · ·	28 dB	pin (mule), LAN COnnector. KJ4	3, TUDASE-1 / TUUDASE-1A, IK (	John of S) connector. Stereo mil	ni juck, Plug in power DC 5 v	
Acoustic Noise (Mo	, ,		(000/ to 000/ (as south as a	()			
	ature (Operating humidity)		) / 20% to 80% (no condensat	,			
• 1	re (Storage humidity)	,	40°F) / 20% to 80% (no conde	,	10100101 0401/5 041		
Power requirement	TS .	AC 100 V to 240 V, 5.5 A to	AC 100 V to 240 V, 4.5 A to	AC 100 V to 240 V, 5.5 A to	AC 100 V to 240 V, 5.0 A to	AC 100 V to 240 V, 4.3 A t	
	10 1001/1 1001/	2.3 A, 50 Hz / 60 Hz	1.9 A, 50 Hz / 60 Hz	2.3 A, 50 Hz / 60 Hz	2.1 A, 50 Hz / 60 Hz	1.8 A, 50 Hz / 60 Hz	
Power consumption (Mode: High / Standard)	AC 100 V to 120 V	509 W / 298 W	420 W / 272 W	370 W / 234 W	498 W / 346 W	429 W / 268 W	
	AC 220 V to 240 V	492 W / 283 W	408 W / 266 W	355 W / 229 W	483 W / 337 W	416 W / 261 W	
Power Consumption	AC 100 V to 120 V	0.5 W (when "Standby mode" is set to "Low")					
(Standby Mode) Power	AC 220 V to 240 V AC 100 V to 120 V	0.5 W (when "Standby mode" is set to "Low")					
Consumption		15.0 W (All terminals and networks connected, when "Standby Mode" is set to "Standard")					
(Networked AC 220 V to 240 V Standby Mode)		13.3 W (All terminals and networks connected, when "Standby Mode" is set to "Standard")					
Heat dissipation	AC 100 V to 120 V	1732 BTU/h	1433 BTU/h	1262 BTU/h	1699 BTU/h	1464 BTU/h	
	AC 220 V to 240 V	1679 BTU/h	1393 BTU/h	1211 BTU/h	1648 BTU/h	1419 BTU/h	
Dutside dimension	IS	Approx. W 460 x H 169 x D 5	15 mm (W 18 1/8 x H 6 21/32	2 x D 20 9/32 in) (without prot	rusions)		
Mass		Approx. 16 kg (34 lb)			Approx. 13 kg (28 lb)		
Supplied accessories		RM-PJ27 Remote Commander (1), Size AA (R6) batteries (2), AC Power Cord (1), Plug holder (1), Terminal cover (1), Quick Reference Manual (1), Operating Instructions (CD-ROM) (1)					
Replacement lamp					LMP-F370	LMP-F280	
epidcement ium					1 · · · · · · · · · · · · · · · · · · ·		

The actual value depends on the environment and how the projector is used.

\*3 The value is average.

\*4 Available for VESA Reduced Blanking signal.





CLASS 1 LASER PRODUCT RISK GROUP 3 to IEC 62471:2006 Warning: Possibly hazardous optical radiation emitted from this product.



**Distributed by** 

D

©2015 Sony Corporation. All rights reserved. Reproduction in whole or in part without written permission is prohibited. Features and specifications are subject to change without notice. The values for mass and dimension are approximate. "SONY", "Z-Phosphor", "BrightEra" and "Remote Commander" are trademarks

of Sony Corporation.

Trademark PJLink is a trademark applied for trademark rights in Japan, the United States of America and other countries and areas.