Panasonic PT-DZ13K Series The New Era of Professional Visual Imaging



Higher Brightness, Picture Quality and Reliability—All in a Compact Body

The Panasonic PT-DZ13K Series of 3-chip DLP™ projectors combine high levels of picture quality, reliability, function and system expandability into a compact body. Packed with original, advanced Panasonic technology, these projectors supply the flexibility to meet a wide range of applications.



High Brightness and Picture Quality

Compact Yet Bright

Panasonic's original dual-lamp system*1, with its new 380 W*2 lamp, helps to make the body compact, while providing a full 12,000 lm*3 of brightness with 120 VAC operation. The replacement lamp unit (ET-LAD310A/ET-LAD310AW) can be used with all of the PT-DZ8700/PT-DZ110X Series*4 projectors. This reduces the number of lamp types that need to be kept in stock when multiple projectors are used.

Full-HD Ready WUXGA Resolution

The PT-DZ13K/DZ10K features native WUXGA resolution for full-HD viewing. This brings you lifelike projection of intricate, highly detailed images.

Dynamic Iris for a High 10,000:1*5 **Contrast Ratio**

Panasonic's Dynamic Iris uses a scenelinking aperture mechanism to achieve a remarkable 10,000:1*5 contrast without lowering its high brightness. This helps to reproduce deeper, richer blacks, and provides images with more detailed textures.





Detail Clarity Processor 3 Gives Natural Clarity to Even the Finest Details

This unique Panasonic circuit optimizes the sharpness of each image, based on the superhigh-, high-, medium-, and lowfrequency components of the extracted image information. The resulting images have more natural, lifelike expression.

PT-DZ13K WUXGA | 12,000 lm PT-DS12K SXGA+ 12,000 lm PT-DW11K WXGA 11,000 lm PT-DZ10K WUXGA 10,600 lm



Without Detail Clarity Processor 3



PT-DZ13K Series with Detail Clarity Processor 3

System Daylight View 2 for **Enhanced Color Perception**

This unique Panasonic technology optimizes image quality to improve the color perception of the projected image in bright rooms. With a brightness of 12,000 lm*2, it provides highly comfortable viewing even in bright lighting, and allows viewers to concentrate easily on the images.





DICOM Simulation Mode*

This imaging mode is similar to DICOM part 14, which is a medical imaging standard. It reproduces X-ray images with remarkable clarity.



Active 3D Projection Capability

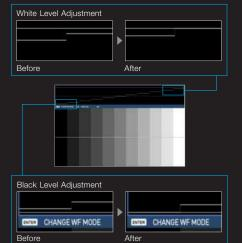
The series is compatible with both passive and active 3D projection systems.

(PT-DZ13K/DS12K/DW11K)

It combines with either a separate, external 100/120/144 Hz drive with IR emitter and active shutter glasses, or an active filter and passive glasses, for viewing 3D images. PROFESSIONAL

Waveform Monitor Function

When the output level of the source device fluctuates due to the performance of the device or its cable connections, the original black and white levels of the image content cannot be reproduced correctly. With the PT-DZ13K Series projector you can view the waveforms on the screen and adjust the settings either automatically or manually as you prefer.



Rec. 709 Mode for HDTV Projection

Optimal color reproduction can be achieved by selecting this mode, compliant with ITU-R Recommendation BT.709, when images from an HDTV source are projected.

Advanced Technologies for **Excellent Image Quality**

- 3D color management system
- Full 10-bit image processing
- Progressive cinema scan (3:2 pulldown)
- Dynamic sharpness control
- Digital noise reduction
- IP conversion
- Al scene control
- 2:2 pulldown mode
- sRGB compatibility
- Fine-adjustable color temperature
- *1 If the projector is to be operated continuously 24 hours a day / 7 days a week, use the dual-lamp optical system's alternating lamp operation (lamp changer) function. The projector cannot be operated continuously 24 hours a day / 7 days a week in dual-lamp mode. Allow a minimum of two hours per week of non-operation time per lamp if
- using the dual-lamp mode.
 *2 For the PT-DZ13K/DS12K/DW11K. 355 W lamp for the PT-DZ10K.
- The PT-DW11K has 11,000 lm of brightness and PT-DZ10K has 10,600 lm brightness. *4 PT-DZ8700/DS8500/DW8300/DZ110X/
- DS100X/DW90X.
- *5 Full on/off, with dynamic iris set to "3".
- This product is not a medical instrument. Do not use it for actual medical diagnosis.

Reliability and **Stability**

Panasonic's Original Dual Lamp **System**

This system eliminates the interruption if a lamp should fail (in dual-lamp operation mode). The Lamp Relay mode also operates the lamps alternately to enable 24/7 projection.

Eco Filter that Needs No Maintenance for up to 12,000 Hours*7

The Eco Filter has an electrostatic Micro Cut Filter that collects minute dust particles with an ion effect. It combines with the dust-resistant cabinet to enable long-term use even under harsh conditions. Its

maintenance cycle of up to 12,000 hours reduces hassle, and the environmental design lets you wash the filter with water and reuse it.*8



Low TCO and an Environmentally **Friendly Design**

The PT-DZ13K Series projectors lower the total cost of ownership because they have a lamp replacement cycle of up to 2,500 hours.*9 Their environmentally friendly design also includes a low power consumption of 1.000 W.

Easy Lamp Replacement

For easier maintenance, you can replace the lamp from the rear. This makes it easy to replace a lamp unit while the projector is still in the mounting bracket or dual stacked.



Optional Smoke Cut Filter ET-SFD320

The projector can be equipped with an optional, extra-strong air filter to prevent the entry of smoke, such as those used for special effects at events and stage performances.



System Integration Flexibility

Flexible Installation

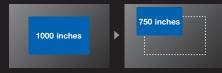
The wide adjustment range of the powered horizontal/vertical lens shift function can be easily adjusted with the remote control. The

unit can also be rotated 360° vertically, to accommodate various installation conditions. The lens-centered design contributes to easy installation.



Lens Memory*10

The settings of projection size, lens shift position, and focus/zoom can be stored in memory and recalled for instant switching.



A Wide Selection of Lenses (optional)

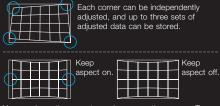
Choose from a wide lineup of lenses for your system, including short-throw, longthrow zoom and fixed-throw lenses for rear projection use. The additional lenses make it easy to adapt your projector to the installation site. The lenses attach and detach with one-touch ease.

New Geometric Adjustment*11 for **Specially Shaped Screens** (PT-DZ13K/DS12K)

This function adjusts the image for projection onto spherical, cylindrical and other specially shaped screens. You can make the adjustment easily using only the remote control, with no external equipment needed.



Flexible calibration lets you project onto curved surfaces



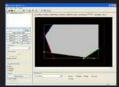
You can keep the aspect on when correcting curves. To make effective use of the screen area, you can also turn the aspect-keeping function off.

Crestron RoomView™ and AMX **Device Discovery**

The LAN terminal allows a computer connected to the network to use Crestron RoomView™ application software to manage and control system devices. Besides, The AMX Device Discovery technology is built in the PT-DZ13K Series projector.

Optional Upgrade Kit Featuring Geometry Manager Pro (PT-DZ13K/DS12K)

The new Geometry Manager Pro software included in the optional upgrade kit supports Color Matching, Edge Blending, uniformity correction, and other useful functions for multiprojector setups (max. 32 units). It also allows creative masking using four lines or bitmap data. And its flexible and complex geometric adjustment capability suits a wide variety of screen shapes.



Line masking



masking is also possible. Up to three of masking data can be stored.

Create masking data.

Use it to overlap the

projection image.



And the image is projected only in the designated areas

Multi-Unit Brightness Control

This function automatically corrects the brightness fluctuations that occur over time in the individual projectors of a multi-screen system. Up to eight projectors can be controlled by connecting to each other via a hub, and this can be increased to a maximum of 2,048 projectors by using "Multi Projector Monitoring & Control Software Ver. 2.8.

Conventional Projector



After a certain time has

Multi-Unit Brightness Control "ON" At the time when the projectors are installed (A')



After a certain time has





Multi-Screen Support System Seamlessly Connects Multiple Screens

• Edge Blending

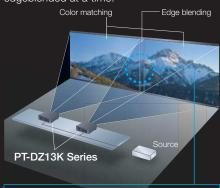
The edges of adjacent screens can be blended and their luminance controlled.

• Color Matching

This function corrects for slight variations in the color reproduction range of individual projectors. The PC software assures easy, accurate control.

• Multi-Screen Processor

The PT-DZ13K Series can project large, multiscreen images without any additional equipment. Up to 100 units can be edgeblended at a time.





Portrait Mode Capability (optional)*12

Portrait projection is possible by mounting the optional ET-LAD320P or ET-LAD320PW

lamp units, updating the projector's firmware to MAIN Ver. 2.00 or later, and installing the projector with its terminal side surface facing downward.



Multiple Terminals with HD-SDI Compatibility

The PT-DZ13K Series has an array of terminals, including two SDI (Dual Link HD-SDI, 3G SDI and HD SDI),*13 3D sync*14, DVI-D and HDMI terminals.

Multi Projector Monitoring & Control Software Ver. 2.8

Panasonic's original Multi Projector Monitoring & Control Software Ver. 2.8 freeware lets you control and monitor multiple projectors at the same time over a wired LAN. If a problem occurs, an alarm message is sent to the monitoring/ controlling PC.

Web Browser Control

The PT-DZ13K Series can be easily operated remotely over a LAN network, because it is all done using the computer's familiar web browser. Furthermore, the projector sends an e-mail message to notify the operator when an error has occurred, or a lamp needs to be replaced.



Other Valuable Features

- PJLink™ compatibility
- P-in-P function*15
- Mechanical lens shutter with fade in/out effect
- Scheduling function
- Direct power off
- 30 m long-range wireless remote control with LED backlight
- Anti-theft features with chain opening
- · Control device setup function
- ID assignment for up to 64 unitsBuilt-in test pattern
- Selectable 10-language on-screen menu (English, German, French, Spanish, Italian, Portuguese, Russian, Japanese, Chinese, Korean)
- RoHS Directive compliant



The PT-DZ13K Series projector are carefully manufactured at the Panasonic factory in Japan, under strict quality control. This is another, very important advantage of a Panasonic projector.

Ecology-conscious Design

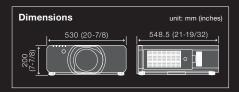
- No halogenated flame retardants are used in the cabinet
- Lead-free solder is used to mount components to the printed circuit boards.
- Stand-by power consumption of only 0.3 W (0.2 W
- for 120 V AC).*16
 Auto Power Save activates standby mode when no signal is input.
- The usage environment affects the filter maintenance cycle.
- When washing with water, please follow the procedures listed in the operating instructions. Also, we recommend replacing the filter with a new one after it has been washed and reused twice. If the filter is not sufficiently clean after washing, replace it with a new one.
- With the LAMP POWER set to HIGH mode. 3,500 hours for the PT-DZ10K. With the LAMP POWER set to NORMAL mode. The usage environment affects the lamp replacement cycle.
- *10 The settings stored in memory and the projection
- condition after recall may not match perfectly.

 *11 For the PT-DZ13K/DS12K only. The PT-DZ10K has
 the same Geometric Adjustment function that is featured on the previous models. The PT-DW11K features neither of them.
- *12 Please contact the sales representative with regard to the frame for portrait orientation. Installation is possible only with the terminal side facing downward. Horizontal rotation and vertical rotation are both limited to 15 degrees. Also, the lamp replacement cycle becomes 500 hours, and this cycle is affected by the usage environment. In Portrait mode, the maximum brightness becomes 10,600 lm for the PT-DZ13K/DS12K and 9,600 lm for the PT-DW11K.
- *13 For the PT-DZ13K and PT-DS12K only. The PT-DZ10K has one SDI connector and does not accept dual-link HD SDI signals. *14 Not featured on the PT-DZ10K.
- This function cannot be used with some input signals and selected inputs.
- *16 With the standby mode set to Eco.



Specification	15				
Model		PT- DZ13K	PT-DS12K	PT- DW11K	PT-DZ10K
Power supply		120 V, 220-240 V AC, 50/60 Hz		•	
Power consumption	120 V AC	1,000 W (1,030 VA)	980 W (1,010 VA)		925 W (1,010 VA)
		(0.2 W with standby mode set to eco.*1 6 V	V with standby mode set to normal. Both wi	th fan stopped.)	
	220-240 V AC	970 W (1,020 VA)	950 W (980 VA)		900 W (980 VA)
		(0.3 W with standby mode set to eco.*1 9 V	V with standby mode set to normal. Both wi	th fan stopped.)	
Dissipation BTU				k. 3,311 BTU/hour (without light output: 3,14	
DLP™ chip	Panel size Display method Pixels	24.4 mm (0.96 in) diagonal (16:10 aspect ratio) DLPTM chip x_3 , DLPTM projection system 2,304,000 (1,920 \times 1,200) \times 3, total of 6,912,000 pixels	24.1 mm (0.95 in) diagonal (4:3 aspect ratio) DLPTM chip \times 3, DLPTM projection system 1,470,000 (1,400 \times 1,050) \times 3, total of 4,410,000 pixels	21.6 mm (0.85 in) diagonal (16:9 aspect ratio) DLP™ chip × 3, DLP™ projection system 1,049,088 (1,366 × 768) × 3, total of 3,147,264 pixels	24.4 mm (0.96 in) diagonal (16:10 aspect ratio) DLP™ chip × 3, DLP™ projection system 2,304,000 (1,920 × 1,200) × 3, total of 6,912,000 pixels
Lens		Optional powered zoom/focus and fixed-fo	cus lenses		
Lamp		380 W UHM lamps (HIGH mode) × 2			355 W UHM lamps (NORMAL mode) × 2
Screen size (diagonal)	1.78 – 25.4 m (70 – 1,000 in), 1.78 – 15.24 m (70 – 600 in) with the ET-D75LE8, 16:10 aspect ratio	1.78 –25.4 m (70–1,000 in), 1.78 –15.24 m (70–600 in) with the ET-D75LE8, 4:3 aspect ratio	1.78 –25.4 m (70–1,000 in), 1.78 –15.24 m (70–600 in) with the ET-D75LE8, 16:9 aspect ratio	1.78 –25.4 m (70–1,000 in), 1.78 –15.24 m (70–600 in) with the ET-D75LE8, 16:10 aspect ratio
Brightness*2		12,000 lm*3 (dual-lamp)		11,000 lm*4 (dual-lamp)	10,600 lm (dual-lamp)
Center-to-corner unif	ormity*2	90 %			
Contrast*2		10,000:1 (full on/off, with DYNAMIC IRIS set			
Resolution		1,920 \times 1,200 pixels (Input signals that exceed this resolution will be converted to 1,920 \times 1,200 pixels.)	1,400 \times 1,050 pixels (Input signals that exceed this resolution will be converted to 1,400 \times 1,050 pixels.)	$\begin{array}{l} \text{1,366} \times \text{768 pixels} \\ \text{(Input signals that exceed this resolution will} \\ \text{be converted to 1,366} \times \text{768 pixels.)} \end{array}$	1,920 × 1,200 pixels
Scanning frequency	SDI Dual-link HD-SDI	SMPTE ST 372 compliant, [RGB 4:4:4 12-bit/10 1080/24sF, 1080/30p [X'Y'Z' 4:4:4 12-bit] 2,04	-bit] 1080/50i, 1080/60i, 1080/25p, 1080/24p, 8 × 1,080/24p, 2,048 × 1,080/24sF	-	
	3G-SDI	SMPTE ST 424 compliant, [RGB 4:4:4 12-b 1080/24p, 1080/24sF, 1080/30p [YPBPR 4		-	SMPTE ST 424 compliant, [RGB 4:4:4 12-bit/10-bit] 1080/50i, 1080/60i, 1080/25p, 1080/24p, 1080/24sF, 1080/30p [YPBPR 4:2:2 10-bit] 1080/50p, 1080/60p,
	HD-SDI	SMPTE ST 292 compliant, [YCBCR 4:2:2 10 1080/50i, 1080/60i, 1080/25p, 1080/24p	-bit] 720/50p, 720/60p, 1035/60i, 1080/24sF, 1080/30p	-	SMPTE ST 292 compliant, [YCsCr 4:2:2 10-bit] 720/50p, 720/60p, 1035/60i, 1080/50i, 1080/60i, 1080/25p, 1080/24p, 1080/24sF, 1080/30p
	SD-SDI	SMPTE ST 259 compliant, [YCBCR 4:2:2 10	-bit] 480i, 576i	-	SMPTE ST 259 compliant, [YCBCR 4:2:2 10-bit] 480i, 576i
	HDMI/DVI-D	480p, 576p, 720/60p, 720/50p, 1080/60i, 1080/50i, 1080/24p, 1080/24sF, 1080/25p, 1080/30p, 1080/60p, 1080/50p VGA (640 × 480)-WUXGA** (1,920 × 1,200), compatible with non-interlaced signals only, dot clock: 25-162 MHz If:: 15-100 kHz, IV: 24-120 Hz, dot clock: 20-162 MHz			
	RGB YPBPR (YCBCR)	fh: 15.75 kHz, fv: 60 Hz [480i (525i)] fh: 31.50 kHz, fv: 60 Hz [480p (525p)] fh: 15.63 kHz, fv: 50 Hz [576i (625i)]	20–162 MHz fi: 45.00 kHz, fv: 60 Hz [720 (750)/60p fi: 37.50 kHz, fv: 50 Hz [720 (750)/50p fi: 33.75 kHz, fv: 60 Hz [1035/60] fi: 33.75 kHz, fv: 60 Hz [1080 (1125)/6 /PAL-M/PAL60], fi: 15.63 kHz, fv: 50 Hz [P	fir: 28.13 kHz, fv: 50 Hz [1080 (1125)/50i] fir: 33.75 kHz, fv: 30 Hz [1080/30p] fir: 28.13 kHz, fv: 25 Hz [1080/25p] fir: 67.50 kHz, fv: 60 Hz [1080/60p] fir: 27.00 kHz, fv: 24 Hz [1080/24p] fir: 56.25 kHz, fv: 50 Hz [1080/50o]	
Outled and abitation	Video / Y/C				55 0/ / 44 0/ ST D751 50)
Optical axis shift*6	Vertical Horizontal	±55 % (±44 % with the ET-D75LE6) from center of screen (powered) ±20 % (±15 % with the ET-D75LE6) from center of screen (powered)	±50 % (±40 % with the ET-D75LE6) from center of screen (powered) ±30 % (±20 % with the ET-D75LE6) from center of screen (powered)	±70 % (±60 % with the ET-D75LE6) from center of screen (powered) ±30 % (±20 % with the ET-D75LE6) from center of screen (powered)	±55 % (±44 % with the ET-D75LE6) from center of screen (powered) ±20 % (±15 % with the ET-D75LE6) from center of screen (powered)
Keystone correction r	ange	Vertical: ±40°*7, horizontal: ±15°	* '	Vertical: ±40°*7	Vertical: ±40°*7, horizontal: ±15°
Keystone correction r optional Upgrade Kit I	ange with ET-UK20	Vertical ±40° and horizontal ±40° with th vertical ±45° and horizontal ±40° with the vertical ±22° and horizontal ±15° with the vertical ±28° and horizontal ±15° with the	e ET-D75LE1/LE2/LE10/LE20, b ET-D75LE3/LE4/LE30/LE40, b ET-D75LE6/LE50, b ET-D75LE6	-	
Installation		Ceiling/floor, front/rear, portrait*8			
Terminals	SDI 1 IN SDI 2 IN	BNC × 1 (3G/HD/SD-SDI) BNC × 1 (HD/SD-SDI)		-	[SDI IN] BNC × 1 (3G/HD/SD-SDI)
	3D SYNC IN/OUT	BNC × 1 (HD/SD-SDI) BNC × 1 (3D timing signal)			וועס א ו (סערווער סטיטוו)
	3D SYNC OUT	BNC x 1 (3D timing signal) BNC x 1 (3D timing signal)			
	DVI-D IN	DVI-D 24-pin × 1 (DVI 1.0 compliant, compatible with HDCP, compatible with single link only)			
	HDMI IN RGB 1 IN	HDMI 19-pin × 1 (Deep Color, compatible with HDCP) BNC × 5 (RGB/YPePn/YCsCn/YC × 1)			
	RGB 2 IN VIDEO IN	D-Sub HD 15-pin (female) × 1 (RGB/YPePr/YCeCr × 1) BNC × 1 (composite video)			
	SERIAL IN	D-sub 9-pin (female) × 1 for external control (RS-232C compliant)			
	SERIAL OUT REMOTE 1 IN	D-sub 9-pin (male) × 1 for link control M3 × 1 for wired remote control			
	REMOTE 1 IN REMOTE 1 OUT REMOTE 2 IN	M3 × 1 for link control (for wired remote control) D-sub 9-pin (female) × 1 for external control (parallel)			
	LAN	D-sub 9-pin (female) × 1 for external control (parallel) RJ-45 × 1 (for network connection, 10Base-T/100Base-TX, compliant with PJLink™)			
Cabinet materials		Molded plastic			
Dimensions (W \times H \times D)		530 × 200*9 × 548.5 mm (20-7/8 × 7-7/8*9 × 21-19/32 in) (optional lens not included)			
Weight*10		Approximately 24 kg (52.9 lbs) (optional lens not included)			
Operation noise*2		45 dB (dual lamp operation with lamp HiGH mode), 43 dB (dual lamp operation with lamp MiDDLE mode), 37 dB (dual lamp operation with lamp ECO mode) 37 dB (dual lamp operation with lamp ECO mode)			
Operating environment Applicable software		Operating temperature: 0-45 °C (32-113 °F)*11, operating humidity: 10-80 % (no condensation) Logo Transfer Software, Multi Projector Monitoring & Control Software			
Applicable software		Logo Transfer Software, Multi Projector Monitoring & Control Software Geometry Manager Pro (included in the ET-UK20) –			
Supplied accessories			ed remote control unit, batteries (R6/AA typ	ne × 2)	
		The state of the s			

-1 When the STANDBY MODE is set to ECO, network functions such as power on over the LAN network will not operate, and the serial output terminal cannot be used. Also, only certain commands can be received for external control using the serial terminal. •2 Measurement, measuring conditions, and method of notation all comply with ISO 21118 international standards. •3 In Portrait mode, the maximum brightness becomes 9,600 In. •4 In Portrait mode, the maximum brightness becomes 9,600 In. •5 WUXGA resolution is supported only when the signals are compliant with VESA CNT-RB (Coordinate) deal Creat Deal Creat Seal Coordinate (as with the ET-D75LE50. •2.28° with the ET-D75LE6. •3 Requires optional lamp units for portrait mode. •9 With legs at shortest position. •10 Average value. May differ depending on the actual unit. •1 The operating temperature range is 0 °C to 40 °C (32 °F to 104 °F) when the FAN CONTROL is set to HiGH ALTITUDE MODE (for altitudes from 1,400 m to 2,700 m (4,593 ft to 8,858 ft) above seal level). When the projector is used with the ET-D75LE50 shock Cut Filter, the operating temperature range is 0 °C to 35 °C (22 °F to 95 °F), and the projector cannot be used in places at high altitude. With THE ET-LAD320F/LAD320PW MOUNTED FOR THE PORTRAIT MODE: The operating temperature range is 0 °C to 35 °C (22 °F to 36 °F), and the FAN CONTROL is set to HIGH ALTITUDE MODE (for altitudes from 1,400 m to 2,700 m (4,593 ft to 8,658 ft) above sea level). When the projector is used with the ET-SFD320 Smoke Cut Filter, the operating temperature range is 0 °C to 30 °C (32 °F to 86 °F), and the projector cannot be used in places at high altitude.



Terminals

2.76 (9.1)

4.18 (13.8)

8.44 (27.7)

14.12 (46.4)

16.96 (55.7)

28.33 (92.9)

4.27 (14.0)

5.72 (18.8)

11.52 (37.9)

17.33 (56.9)

28.93 (94.9)

3.16 (10.4)

4.78 (15.7)

6.40 (21.0)

9.64

12.88

19.36 (63.6)

32.32 (106.1)

ET-D75LE10 1.4-1.9:1

ET-D75LE10 1.4-1.8:1

3.56 (11.7)

5.40 (17.8)

10.91 (35.8)

21.93 (72.0)

36.61 (120.1)

5.52 (18.2)

7.39 (24.3)

14.90 (48.9)

18.65 (61.2)

22.40 (73.5)

37.40 (122.7)

2.82 (9.3)

4.08 (13.4)

6.18 (20.3)

8.27

16.65 (54.7)

20.84

25.02 (82.1)

41.78 (137.1)

Projection distance

Diagonal image size

1.78 [70″

2.54 [100"]

7.62 [300"]

10.16 [400"]

12.70 [500"]

15.24 [600"

25.40 [1000"]

Diagonal image size

1.78 [70"]

2.54 [100"

3.81 [150"

5.08 [200"

7.62 [300"

10.16 [400"]

12.70 [500"]

15.24 [600"]

25.40 [1000"

Diagonal image size

1.78 [70"]

2.54 [100"]

3.81 [150"]

5.08 [200"

10.16 [400"]

12.70 [500"

15.24 [600"]

7.62 [300″

3.81 [150″

5.08 [200″

PT-DZ13K/DZ10K (16:10 aspect ratio)

ET-D75LE6 0.9-1.1:1

5.99 (19.7)

PT-DS12K (4:3 aspect ratio)

3.55

4.75 (15.6)

7.17 (23.6)

11.99 (39.4)

14.40 (47.3)

24.06 (78.9)

3.65 (12.0)

7.37 (24.2)

9.85 (32.4)

14.81 (48.6)

1.87 (6.2)

4.08 (13.4)

5.47 (18.0)

8.24 (27.1)

11.01

16.55 (54.3)

27.63 (90.6)

ET-D75LE6 1.0-1.2:1

3.05

12.36 (40.6)

ET-D75LE6

1.0-1.2:1

3.41 (11.2)

4.56

13.80

23.04 (75.6)

PT-DW11K (16:9 aspect ratio)

- 1 Remote 1 input/output
- 2 Remote 2 input 3 Serial input/output
- 4 SDI 1 input (PT-DZ13K/DS12K/ DZ10K only)
- 5 SDI 2 input (PT-DZ13K/DS12K only)

ET-D75LE40 4.6-7.4:1

15.85 (52.0)

23.85 (78.3)

47.87 (157.0)

79.88 (262.1)

95.89 (314.6)

159.93 (524.7)

24.37 (80.0)

48.89 (160.4)

65.25 (214.1)

81.60 (267.7)

97.95 (321.4)

12.62 (41.4)

18.10 (59.4)

27.23 (89.3)

36.36 (119.3)

72.88 (239.1)

109.40 (358.9)

182.44 (598.6)

ET-D75LE40

5.1-8.2:1

7.86 (25.8)

22.75

34.20 (112.2)

45.66 (149.8)

57.11 (187.4)

68.56 (225.0)

115.83 114.38 (380.0) (375.3)

ET-D75LE40 5.0-8.0:1

9.88 (32.4)

14.90

19.93 (65.4)

29.97

50.05 (164.2)

60.09 (197.2)

100.25

15.23 (50.0

30.61 (100.4)

40.87

61.38 (201.4)

6 HDMI input

Throw distance

5.17 (17.0)

7.81

26.29 (86.3)

31.58 (103.6)

52.70 (172.9)

3.66 (12.1)

7.98 (26.2)

16.07 (52.8)

21.46 (70.5)

26.86 (88.2)

32.25 (105.9)

53.84 (176.6)

4.10 (13.5)

5.91 (19.4)

8.92 (29.3)

17.96 (59.0)

23.98

30.01 (98.5)

36.03 (118.3)

60.13 (197.3)

ET-D75LE20 1.8-2.7:1

ET-D75LE20 1.8-2.6:1

2.52 (8.3)

5.49 (18.0)

11.06

14.77 (48.5)

22.20 (72.9)

37.05 (121.6)

4.06 (13.4)

6.14 (20.2)

8.21

16.50 (54.2)

20.65

24.80 (81.4)

41.38 (135.8)

ET-D75LE30 2.4-4.7:1

5.13 (16.9)

7.75 (25.5)

15.62 (51.3)

20.86 (68.5)

26.11 (85.7)

31.35 (102.9)

52.33 (171.7)

3.64 (12.0)

5.24

7.92 (26.0)

10.60

15.96 (52.4)

21.31 (70.0)

32.03 (105.1)

53.45 (175.4)

4.07 (13.4)

5.87 (19.3)

8.86 (29.1)

11.85

23.81 (78.2)

29.80 (97.8)

35.78 (117.4)

59.71 (195.9)

ET-D75LE30 2.7-5.2:1

9.99 (32.8)

15.08 (49.5)

30.34 (99.6)

50.68 (166.3)

60.85 (199.7)

101.53 (333.1)

7.10 (23.3)

15.41 (50.6)

20.60 (67.6)

30.99 (101.7)

41.38 (135.8)

51.77 (169.9)

62.15 (204.0)

7.94 (26.1)

17.23 (56.6)

23.03 (75.6)

46.23 (151.7)

69.43 (227.8)

ET-D75LE30 2.6-5.1:1

ET-D75LE20 1.7-2.4:1

3.55

5.37 (17.7)

7.19 (23.6)

10.82

14.46 (47.5)

18.09 (59.4)

21.73 (71.3)

36.27 (119.0)

- 7 RGB 1 input
- 8 DVI-D input
- 9 RGB 2 input
- 10 Video input
- 11 3D sync 1 input/output (PT-DZ13K/DS12K/DW11K only)

20.56

44.47 (146.0)

89.30 (293.0)

119.19 (391.1)

149.08 (489.1)

178.96 (587.2)

45.72 (150.0)

91.79 (301.2)

122.51 (402.0)

ET-D75LE50 0.7:1

1.47 (4.8)

(7.4)

4.56 (15.0)

7.64 (25.1)

9.18 (30.1)

15.35 (50.4)

ET-D75LE50 0.8:1

4.65 (15.3)

6.23

7.81 (25.6)

9.38

15.68 (51.5)

ET-D75LE50 0.8:1

1.16

2.57 (8.4)

3.45

5.21 (17.1)

8.72 (28.6)

10.48

17.52 (57.5)

- 12 3D sync 2 output (PT-DZ13K/DS12K/DW11K only)
- 13 LAN connector

15.57 (51.1)

31.52 (103.5

47.47 (155.8)

79.37 (260.5

95.32 (312.8)

159.13 (522.1

24.21 (79.5)

48.80 (160.2)

65.19 (213.9)

81.59 (267.7)

97.98 (321.5)

ET-D75LE8 8.2-15.4:1

17.92 (58.9)

36.23

72.85 (239.1)

91.16

109.47

182.70 (599.4)

23.65 (77.6)

51.10 (167.7)

68.25

102.55 (336.5)

136.85 (449.0)

205.46 (674.1)

ET-D75LE8 7.9-15.0:1

Optional accessories



ET-PKD310H Ceiling mount bracket for



ET-D75LE10



ET-PKD310S



ET-D75LE20



ET-PAD310





ET-D75LE30







FT-EMF320

Replacement filter unit



ET-D75LE40





Smoke cut filter





ET-SFR320

Replacement cut filter



ET-D75LE50 Fixed-focus lens

ET-D75MC1

Lens motor cover



ET-LAD310A

Replacement lamp unit (one bulb)



ET-LAD310AW

Replacement lamp unit (a set of two bulbs)

ET-LAD320P Replacement





ET-LAD320PW

Replacement lamp unit for portrait mode (a set of two bulbs)

25.40 [1000"]

- NOTES ON USE

 1. Do not install the projector in locations that are subject to excessive water, humidity, steam, or oily smoke. Doing so may result in fire, malfunction, or electric shock.
 2. The projector uses a high-voltage mercury lamp that contains high internal pressure. This lamp may break, emitting a large sound, or fail to illuminate, due to impact or extended use.
 3. The projector uses of high-wattage lamp that becomes very hot during operation. Please observe the following precautions:

 Never place objects on top of the projector while it is operation.

 Make sure there is an unobstructed space of 500 mm (19-11/16 inches) or more around the projector's exhaust openings.

 Do not stack projector units directly on top of one another for the purpose of multiple (stacked) projection. When stacking projector units, be sure to provide the amount of space indicated between them. These space requirements also apply to installation where only one projector unit is operating at one time and the other unit is used as a backup.

 If the projector is placed in a box or enclosure, temperature of the air surrounding the projector must be between 0 °C (32 °F) and 40 °C (104 °F). Also make sure the projector's intake and exhaust openings are not blocked. Take particular care to ensure that hot air from the exhaust openings is not sucked into the intake.

 4. If the projector is to be operated continuously 24 hours a day / 7 days a week, use the dual-lamp operation function (Lamp Relay mode). The projector can be operated continuously 24 hours a day / 7 days a week, in dual-lamp operation mode. Allow a minimal variety of the lamp operation mode. Allow a minimal variety of the lamp operation mode. Allow a minimal variety of the lamp operation mode and the lamp operation mode of the lamp operation mode of the lamp operation mode of the lamp operation where one week of non-longer operation minimal variety of the lamp operation mode. Allow and one of the lamp operation mode of the lamp operation of the lamp operation o